UNITED STATES SECURITIES AND EXCHANGE COMMISSION

Washington, D.C. 20549

FORM 6-K

REPORT OF FOREIGN PRIVATE ISSUER PURSUANT TO SECTION 13a-16 OR 15d-16 UNDER THE SECURITIES EXCHANGE ACT OF 1934

For the month of January, 2020

Commission File Number: 001-36815

Ascendis Pharma A/S

(Exact Name of Registrant as Specified in Its Charter)

Tuborg Boulevard 12 DK-2900 Hellerup Denmark (Address of principal executive offices)

Indicate by check mark whether the registrant files or will file annual reports under cover of Form 20-F or Form 40-F.

Form 20-F ⊠ Form 40-F □

Indicate by check mark if the registrant is submitting the Form 6-K in paper as permitted by Regulation S-T Rule 101(b)(1):

Indicate by check mark if the registrant is submitting the Form 6-K in paper as permitted by Regulation S-T Rule 101(b)(7):

Spokespersons of Ascendis Pharma A/S (the "Company") plan to present the information in the presentation slides attached hereto as Exhibit 99.1 at various investor and analyst meetings scheduled during the week of January 12, 2020. In addition, furnished hereto as Exhibit 99.2 is a press release of the Company dated January 12, 2020.

The furnishing of the attached presentation and press release is not an admission as to the materiality of any information therein. The information contained in the presentation and press release is summary information that is intended to be considered in the context of more complete information included in the Company's filings with the Securities and Exchange Commission (the "SEC") and other public announcements that the Company has made and may make from time to time. The Company undertakes no duty or obligation to update or revise the information contained in this report, although it may do so from time to time as its management believes is appropriate. Any such updating may be made through the filing or furnishing of other reports or documents with the SEC or through other public disclosures.

Exhibits

- 99.1 <u>Company Presentation</u>
- 99.2 <u>Press Release</u>

SIGNATURES

Pursuant to the requirements of the Securities Exchange Act of 1934, as amended, the registrant has duly caused this report to be signed on its behalf by the undersigned hereunto duly authorized.

Ascendis Pharma A/S

By: /s/ Michael Wolff Jensen

Michael Wolff Jensen Senior Vice President, Chief Legal Officer

Date: January 13, 2020





Cautionary Note On Forward-Looking Statements

This presentation contains forward-looking statements. All statements other than statements of historical facts contained in this presentation, such as statements regarding our future results of operations and financial position, including our business strategy, prospective products, availability of funding, clinical trial results, product approvals and regulatory pathways, collaborations, timing and likelihood of success, plans and objectives of management for future operations, and future results of current and anticipated products, are forward-looking statements. These forward-looking statements are based on our current expectations and beliefs, as well as assumptions concerning future events. These statements involve known and unknown risks, uncertainties and other factors that could cause our actual results to differ materially from the results discussed in the forward-looking statements. These risks, uncertainties and other factors are more fully described in our reports filed with or submitted to the Securities and Exchange Commission, including, without limitation, our most recent Annual Report on Form 20-F filed with the SEC on April 3, 2019 particularly in the sections titled "Risk Factors" and "Management's Discussion and Analysis of Financial Condition and Results of Operations". In light of the significant uncertainties in our forward-looking statements, you should not place undue reliance on these statements or regard these statements as a representation or warranty by us or any other person that we will achieve our objectives and plans in any specified timeframe, or at all.

Any forward-looking statement made by us in this presentation speaks only as of the date of this presentation and represents our estimates and assumptions only as of the date of this presentation. Except as required by law, we assume no obligation to update these statements publicly, whether as a result of new information, future events or otherwise after the date of this presentation.

This presentation concerns product candidates that are or have been under clinical investigation and which have not yet been approved for marketing by the U.S. Food and Drug Administration, European Medicines Agency or other foreign regulatory authorities. These product candidates are currently limited by U.S. Federal law to investigational use, and no representations are made as to their safety or effectiveness for the purposes for which they are being investigated.

Ascendis, Ascendis Pharma, the Ascendis Pharma logo, the company logo and TransCon are trademarks owned by the Ascendis Pharma group. ©January 2020 2 Ascendis Pharma A/S.



Company Overview

- Create best-in-class products addressing unmet medical needs by applying TransCon[™] technologies to parent drugs with clinical proof-of-concept
- Endocrinology rare disease internal pipeline and expected 2020 milestones
 - TransCon hGH for pediatric GH deficiency: BLA and MAA filings expected Q2 and Q4
 - TransCon PTH for hypoparathyroidism: Phase 2 top-line data end March¹; long-term data Q3
 - TransCon CNP for achondroplasia: Phase 2 ACcomplisH dose escalation and initiate second trial in China² Q4
- Build leading positions for each endocrinology rare disease product with commercial focus on maximizing global reach
 - Partnership with VISEN Pharmaceuticals for endocrinology rare disease products in China
- Oncology pipeline in development with highly differentiated product candidates
 - First IND filing or equivalent expected in 2020
- As of September 30, 2019, cash and cash equivalents of ~€659 million

3 Results timing +/- two weeks; 2Through VISEN Pharmaceuticals

Vision 3x3: Building a Leading BioPharma Company

Our Goal is to Achieve Sustainable Growth through Multiple Approaches

- Obtain regulatory approval for three independent Endocrinology Rare Disease products
 - TransCon Growth Hormone for pediatric growth hormone deficiency
 - TransCon PTH for adult hypoparathyroidism
 - TransCon CNP for achondroplasia
- Create further growth of Endocrinology Rare Disease pipeline through
 - Global clinical reach
- Pursuing 9 total indications, label optimization, and life cycle management
- New endocrinology products
- Establish global commercial presence for our Endocrinology Rare Disease area
- Build integrated commercial organization in North America and select European countries
- Establish global commercial presence through partners with local expertise and infrastructure
- In Oncology, create a high value pipeline with one IND or equivalent filing each year
- Creation of a third independent therapeutic area with a diversified pipeline

All product candidates are investigational. For investor communication ascendis only. Not for use in promotion or product commercialisation.

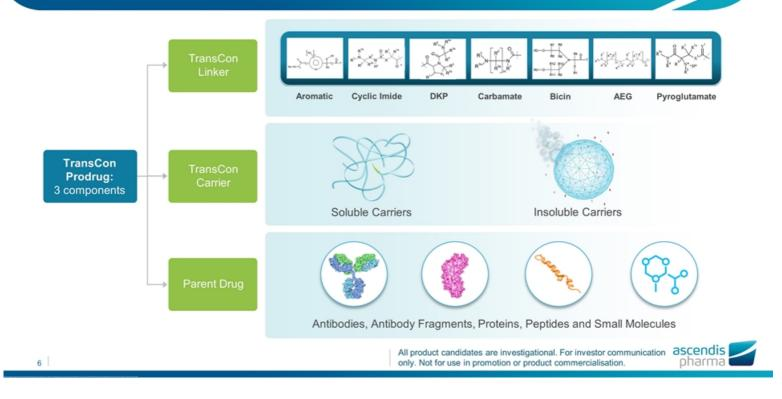


4

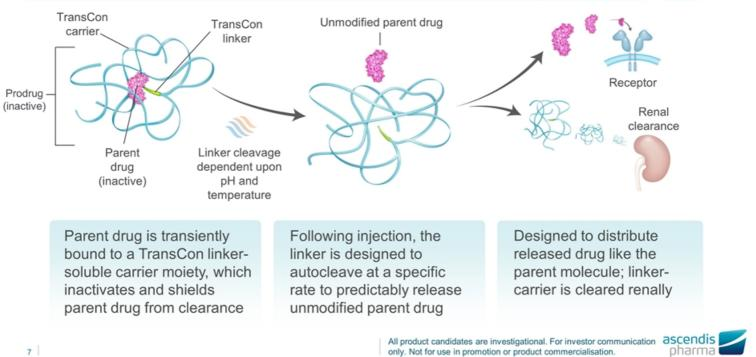
Diverse Pipeline of Independent Product Candidates

PRODUCT CANDIDATE	PRECLINICAL	PHASE 1	1	PHASE 2	I. I	PHASE 3	REGULATORY FIL	NG COMMERCIAL RIGHTS
Endocrinology	rare diseases'							
TransCon hGH	Pediatric growth hor	mone deficiency ²						ascendis pharma
nansconnign	Adult growth hormo	ne deficiency						ascendis pharma
TransCon PTH	Hypoparathyroidism							ascendis pharma
TransCon CNP	Achondroplasia							ascendis pharma
Oncology								
TransCon IL-2 β/γ								ascendis pharma
TransCon TLR7/8 Agonist								ascendis pharma
TransCon VEGF-TKI								ascendis pharma

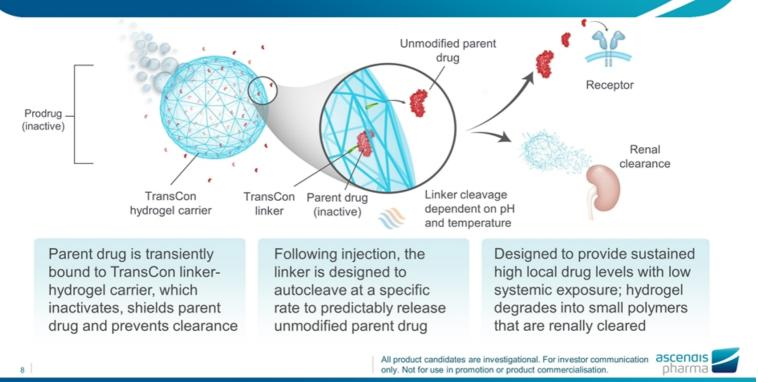
Transient Conjugation: Flexible and Versatile Platform



TransCon Technology: Sustained Systemic Delivery







Ascendis Algorithm for Product Innovation



All product candidates are investigational. For investor communication only. Not for use in promotion or product commercialisation.



9



10

TransCon Growth Hormone: Once-Weekly Replacement Therapy

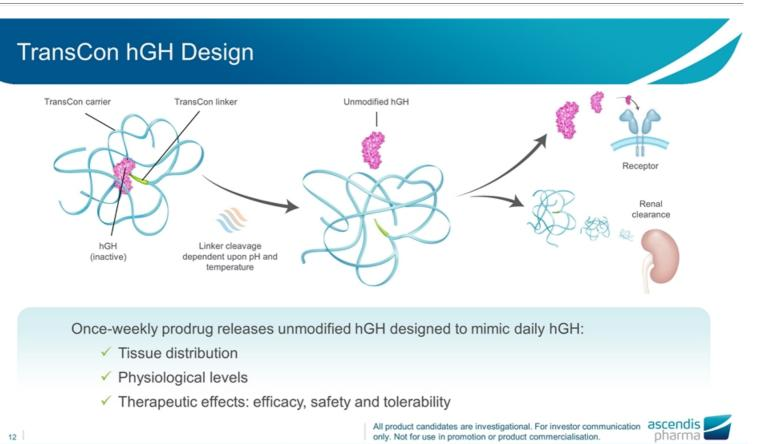
Growth Hormone Supports Overall Endocrine Health



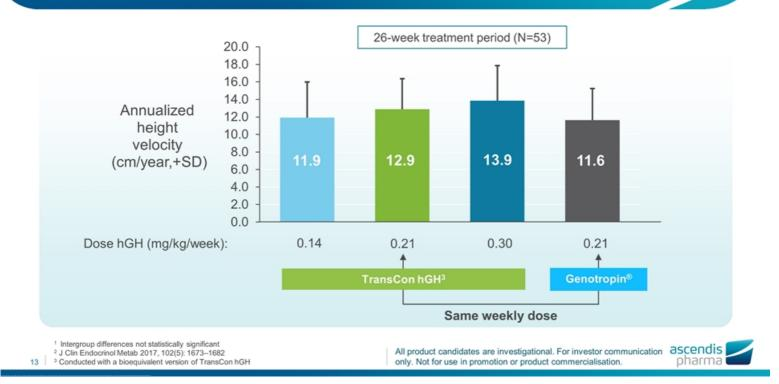
Daily hGH addresses all the symptoms of the disease; long-acting growth hormone products must fully mimic daily hGH to adequately address the totality of the disease

Sources: 1. de Boer, H. et al. 1997; 2. Rutherford, O. M. et al. 1991. 3. Colle, M., J. Auzerie. 1993. 4. Johannsson, Gudmundur, et al. 1999. 5. Stabler, Brian et al. 1996. 6. Leong, Gary M., Gudmundur Johannsson. 2003. 7. Colao, Annamaria et al. 2002. 8. Bex, M, and R Bouillon. 2003 11

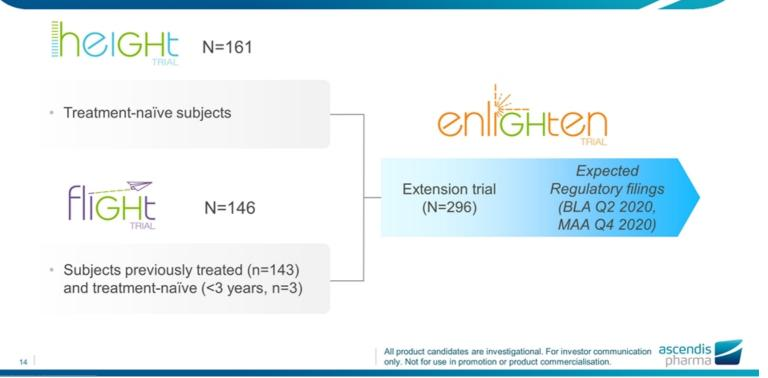




Growth Comparable to a Daily hGH in Phase 2^{1,2}



TransCon hGH Phase 3 Program in Pediatric GHD



Phase 3 heiGł	Ht Trial					
height	161 tre		children with GH domization)	ID dosed		
OLE	Tra	ansCon hGH (0.24 mg/kg/we	ek)		
Screening ≤6 weeks	Week 5	Week 13	Week 26	Week 39	Week 52	enlighter
VISIT	Genotro	oin (34 µg/kg/d	day = 0.24 mg/l	(g/week)		Long-Term Extension Trial
Objective		ŀ	(ey Endpoints			
 Demonstrate non-infe 	riority		Annualized heigh	t velocity (AHV) at §	52 weeks (primar	y endpoint)
Key Inclusion Criteria			AHV at earlier tin	ne points		
 Prepubertal children v 	vith GHD		Change in height	SDS over 52 weeks	S	
 Height SDS ≤-2.0 			Change in serum	IGF-1/IGFBP-3 lev	els	
- IGF-1 SDS ≤-1.0			Change in IGF-1	SDS and IGFBP-3	SDS	
 2 GH stimulation tests 	s (GH ≤10 ng/mL)		Normalization of	IGF-1 SDS		
 Bone age ≥6 months 	behind chronological		hGH and IGF-1 le	evels over 168 hours	s at Week 13 (PK	(/PD subset)
5				es are investigational. For promotion or product cor		pharma

Demographics and Baseline Characteristics Comparable Between Arms

TransCon hGH Genotropin (n=56) Mean Mean Age (years) 8.51 8.48 Male (%) 81.9 82.1 Height SDS -2.89 -3.00 ∆ Average Parental Height SDS -2.32 -2.55 **IGF-1 SDS** -2.08 -1.96 Peak Stimulated GH (ng/mL) 5.89 5.48 BMI (kg/m²) 16.1 16.5 BMI SDS -0.32 -0.14 5.98 Bone Age (years) 5.84 Bone Age-to-Chronologic Age (BA/CA) 0.69 0.70 95.2 Caucasian (%) 92.9

16

All product candidates are investigational. For investor communication only. Not for use in promotion or product commercialisation.



height

TransCon hGH Met Primary Objective of Non-inferiority and Demonstrated Superiority in AHV at Week 52

	TransCon hGH 0.24 mg/kg/week (n=105)	Genotropin [®] 0.24 mg/kg/week (n=56)	Estimate of Treatment Difference	P-value
LS Mean AHV at Week 52 (cm/year)	11.2	10.3	0.86	0.0088
Standard Error	0.23	0.30	0.33	
95% Confidence Interval (cm/year)	10.71 – 11.62	9.73 – 10.89	0.22 – 1.50	

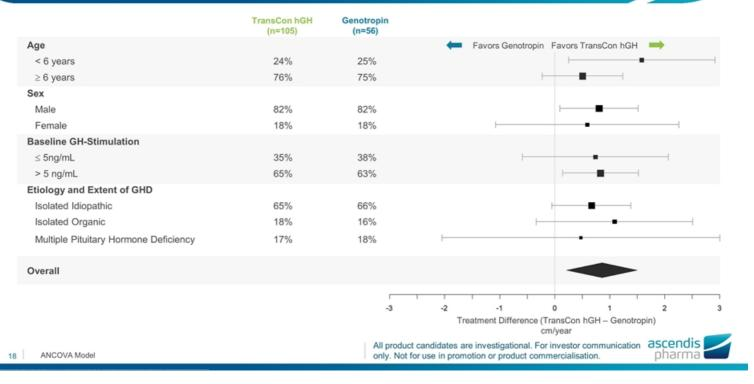
17 ANCOVA model was applied after missing data were imputed by multiple imputation method.

All product candidates are investigational. For investor communication only. Not for use in promotion or product commercialisation.



height

AHV Consistently Favors TransCon hGH Across All Subgroups at Week 52





Poor responders defined as AHV <8.0 cm/year¹

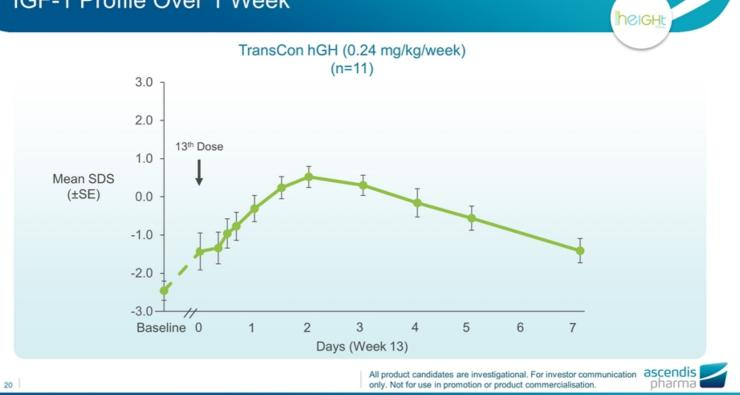
At Week 52 ²	TransCon hGH (n=104) n (%)	Genotropin (n=55) n (%)
Responder	100 (96.2)	49 (89.1)
Poor Responder	4 (3.8)	6 (10.9)

Incidence of poor responders ~3x lower in TransCon hGH arm compared to daily Genotropin arm

¹ Bakker et. al. J Clin Endocrinol Metab 93: 352–357, 2008
 ² Excludes one subject per group with missing Week 52 data (98.8% subjects completed study)



IGF-1 Profile Over 1 Week



AHV Paralleled the Difference in Average IGF-1

Model-derived Average IGF-1 SDS 4 14 3 2 12 1 10 0 IGF-1 SDS LS Mean 8 -1 AHV 6 (±SE) -2 4 -3 -4 2 TransCon hGH Genotropin -5 0 Baseline Week 13 Week 26 Week 39 Week 52

P-value=0.0088

AHV* (cm/year)

height



TransCon hGH preserved the balance between direct and indirect effects of daily hGH

All product candidates are investigational. For investor communication only. Not for use in promotion or product commercialisation.



21 *ANCOVA model

Phase	3 fliGł	Ht Trial Des	sign	
flig		146 child	lren with GHD (143	s treatment-experienced)
<u> </u>	į	Tr	ansCon hGH (0.24	4 mg/kg/week)
Screening Up to 4 Weeks		Week 4* (±1 Week)	Week 1 (±1 Wee	
TION.	* Visit for <3	year olds only		Long-Term Extension Trial
 Investig auxolog Age 6 r Ta Op Tro 20 	gic criteria months – 17 y nner stage < pen epiphyses eated with co .20 mg/kg/we	5	ily hGH therapy	Key Endpoints ¹ Adverse events Injection site reactions Incidence of anti-hGH antibodies Annualized height velocity (AHV) Change in height SDS Proportion of subjects with IGF-1 SDS (0.0 to +2.0) PK/PD in subjects <3 years Preference and satisfaction with TransCon hGH
22 Primary outcom	e measure was sa	fety and tolerability of TransCon I		All product candidates are investigational. For investor communication ascendis only. Not for use in promotion or product commercialisation.

fliGHt Baseline Demographics

	Baseline Mean (N=146)
Male (%)	75.3
Age (years)	10.6
Age Range (years)	1 to 17
Height SDS	-1.42
BMI (kg/m ²)	17.5
Δ Average Parental Height SDS	-1.14
IGF-1 SDS	+0.9
IGF-1 SDS Range	-1.9 to +4.0
Caucasian (%)	84.9
Recruited in North America (%)	95.2

23 Top-line results from phase 3 fliGHt Trial.





Previous Daily hGH Use



24 Top-line results from phase 3 fliGHt Trial.

All product candidates are investigational. For investor communication only. Not for use in promotion or product commercialisation.



FIGHE

Mean AHV at Week 26 by Subgroups

AHV at Week 26 by Subgroups	F	IGHE
	AHV at Week 26 (cm/year) TransCon hGH (N=146) Arithmetic Mean	
Age		
<3 years	16.2	
≥3 and <6 years	10.0	
≥6 and <11 for girls; ≥6 and <12 for boys	8.2	
≥11 for girls; ≥12 for boys	9.0	
Gender		
Male	9.0	
Female	9.1	
Peak Stimulated GH		
≤5 ng/mL	9.6	
>5 ng/mL	8.6	

25 Top-line results from phase 3 fliGHt Trial.



Key Learnings from TransCon hGH Clinical Trials

- TransCon hGH demonstrated an adverse event and immunogenicity profile comparable to that of a daily hGH
- TransCon hGH demonstrated superior height velocity¹ to a daily hGH through a PK profile of released hGH that may be more efficiently utilized by target tissues
- TransCon hGH data showed predictable linear response to dose titrations
- TransCon hGH data suggest the same mode of action as daily hGH and preservation of the biological balance between direct hGH and IGF-1 effects in target tissues

26 Based on results from phase 3 heiGHt Trial at 52 week endpoint



Adverse Event Profile of TransCon hGH in the Phase 3 Program¹

	heiGH	It Trial	fliGHt Trial	enliGHten Trial ²	
	TransCon hGH 0.24 (n=105) n (%)	Genotropin 0.24 (n=56) n (%)	TransCon hGH 0.24 (N=146) n (%)	TransCon hGH 0.24 (N=296) n (%)	
Treatment-emergent Adverse Events (TEAEs)	81 (77)	39 (70)	83 (57)	161 (54)	
TEAEs Related to Study Drug	12 (11)	10 (18)	6 (4.1)	10 (3.4)	
Serious Adverse Events (SAEs)	1 (1.0)	1 (1.8)	1 (0.7) ³	5 (1.7)4	
SAEs Related to Study Drug	0	0	0	0	
TEAEs Leading to Any Action on Study Drug	2 (1.9)	1 (1.8)	2 (1.4)	5 (1.7)	
TEAEs Leading to Discontinuation of Study Drug	0	0	0	0	

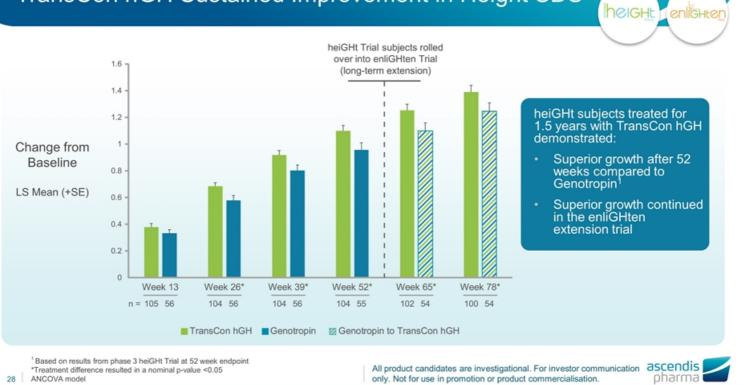
TransCon hGH had an adverse event profile comparable to daily hGH which was consistent across phase 3 trials

1 All doses expressed in mg/kg/week

² Based on data reported up to September 2019
 ³ One subject reported two SAEs; both considered unrelated to study drug
 ⁴ Two subjects reported two SAEs; all considered unrelated to study drug

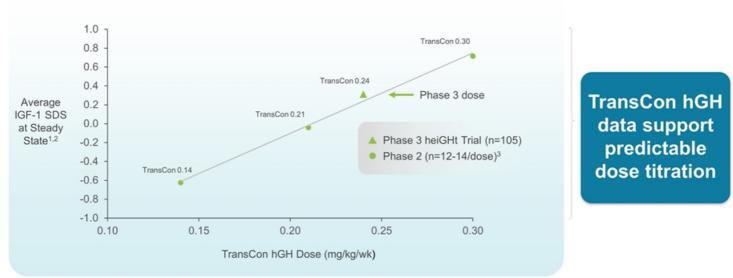


TransCon hGH Sustained Improvement in Height SDS





Linear Relationship Between Dose and IGF-1 Response Demonstrated in Clinical Program

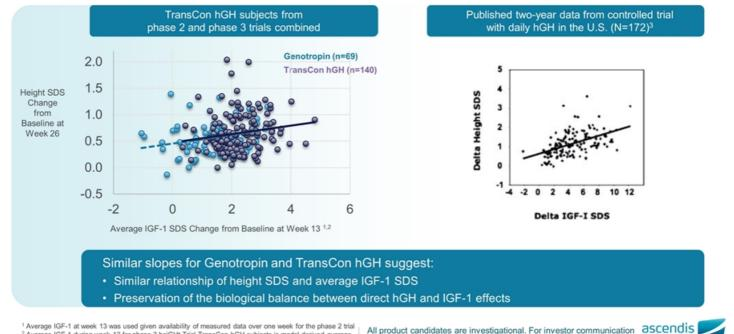


Average IGF-1 SDS vs TransCon hGH Dose

¹ Average IGF-1 at Week 13 was used given availability of measured data over one week for the phase 2 trial ² Average IGF-1 during Week 13 for phase 3 heiGHt Trial TransCon hGH subjects is model-derived average ² 3 Conducted with an earlier bioequivalent version of TransCon hGH



Relationship Between Average IGF-1 SDS and Height SDS from Phase 2 and Phase 3 Trials



¹ Average IGF-1 at week 13 was used given availability of measured data over one week for the phase 2 trial
 ² Average IGF-1 during week 13 for phase 3 heiGHt Trial TransCon hGH subjects is model-derived average
 ³ Cohen et al. J Clin Endocrinol Metab 2007, 92(7): 2480-2486

All product candidates are investigational. For investor communication only. Not for use in promotion or product commercialisation.

pharma

Auto-Injector Designed to Improve Adherence

enlighten

Key Features to Enhance Patient Experience

- Room temperature storage .
- Small needle, comparable to daily hGH (31G, 4mm)
- Single low-volume (<0.60mL) injection for patients ≤60kg
- Simple operation
- No waste due to empty-all design •
- Device lifespan at least 4 years .
- Easy to titrate •

31

- Bluetooth® connectivity enabled for automatic data capture
- Development of integrated connectivity platform underway





Global Clinical Reach

Region	US	EU	Japan	South Korea	China
Nonclinical packet acceptable for regulatory filing	\bigotimes	\bigotimes	\bigotimes	\bigotimes	\bigotimes
Regulatory concurrence with proposed clinical development plan	\bigotimes	\bigotimes	Planned phase 3 initiation Q4 2020* (40 subjects)	\bigotimes	Phase 3 initiated 2019** (75 subjects)
* Ethnobridging is required before initiat ** Phase 3 being conducted by Visen Ph				estigational. For investor comr or product commercialisation.	

On-track towards Filing TransCon hGH BLA Q2 and MAA Q4

- Completed both the fliGHt and heiGHt Trials, including rollover into enliGHten, and completed two-year follow-up for 46 subjects on TransCon hGH
- Completed manufacturing of PPQ batches and development of the auto-injector •
- Proprietary Auto-Injector and DCCs introduced in phase 3 enliGHten Trial; met objective of collecting required usability data to support auto-injector as part of initial **BLA** submission
- Two pre-BLA meetings held with FDA related to Chemistry, Manufacturing and Controls (CMC), and for clinical/non-clinical packages
- In Europe, received orphan designation for TransCon hGH and Conformité Européenne (CE) mark for Auto-Injector

33

All product candidates are investigational. For investor communication ascendis only. Not for use in promotion or product commercialisation.

pharma

TransCon hGH: Raising the Bar

- Phase 3 heiGHt Trial demonstrated superior height velocity of TransCon hGH in pediatric GHD, with comparable safety and tolerability as compared to a daily hGH
- BLA filing expected Q2 2020 and MAA filing expected Q4 2020
- · Create further growth:

- China: Pediatric GHD phase 3 initiated
- Global: Adult GHD phase 3 expected to be initiated Q1 2020
- Japan: Pediatric phase 3 expected to be initiated Q4 2020
- Easy-to-use Auto-Injector part of initial BLA/MAA filings
- Commercial manufacturing ongoing
- · Commercial leadership team, infrastructure and launch plan in place
- Multiple independent patent filings to provide additional potential protection into 2039

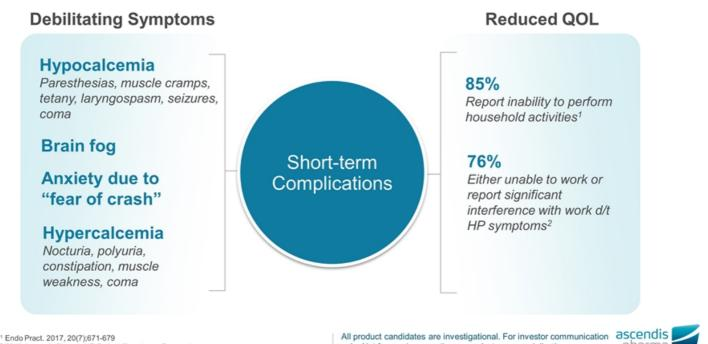
All product candidates are investigational. For investor communication only. Not for use in promotion or product commercialisation.	pharma	



35

TransCon PTH: PTH Replacement Therapy for Hypoparathyroidism

Hypoparathyroidism: Severe Short-term Complications



1 Endo Pract. 2017, 20(7);671-679 36 2 2019 Ascendis Pharma HP Patient Experience Research

only. Not for use in promotion or product commercialisation. pharma

Hypoparathyroidism: Severe Long-term Complications

4-fold

increased risk of renal disease (nephrocalcinosis, nephrosclerosis, kidney stones & renal insufficiency)

2-fold

increased risk of depression or bipolar disorder

4-fold

increased risk of seizures

Long-term Complications¹

79%

require hospitalizations or emergency department visits

52%

experience brain calcifications (basal ganglia)

¹ J Bone Miner Res 2013, 28: 2570-2576; J Clin Endocrinol Metab 2012, 97(12): 37 4507-4514; J Bone Miner Res 2013, 28: 2277-2285



Majority of Patients Remain Unsatisfied with Current Management and Care for HP¹

"



71% of Patients Reported Difficulty² in Managing HP

If my calcium level is good, then I might only have paresthesia four or five times a week. If I'm going through a really rough patch...then it will happen daily, several times a day. That's one of the things that can be very frustrating with this disease ... it's so poorly controlled.

64% of Patients Reported Difficulty to Find Physicians with Sufficient HP Knowledge " I find that doctors don't know much about this and ... I have to educate them. I ordered these booklets from the hypoparathyroidism organization...The endocrinologist that I see he does have some patients that have hypoparathyroidism, but it's not the majority of his practice.

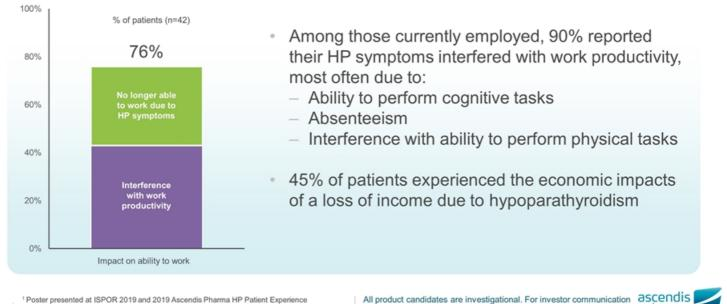
1 Poster presented at ISPOR 2019 and 2019 Ascendis Pharma HP Patient Experience Research. ² Somewhat, A Lot, or Extremely Difficult to Manage Their HP

38



Vast Majority of Patients Unable to Work or Less Productive Due to HP Symptoms¹

Work-Related Impacts




39 Research.

All product candidates are investigational. For investor communication only. Not for use in promotion or product commercialisation.

pharma

Chronic Hypoparathyroidism: Significant Patient Population

Estimated Prevalence: ~200k in these 4 regions



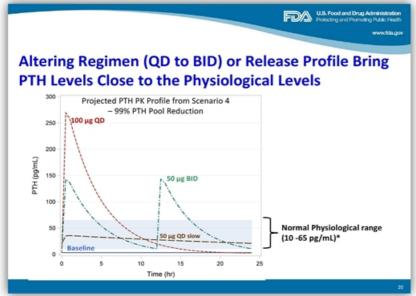
All product candidates are investigational. For investor communication only. Not for use in promotion or product commercialisation.

ascendis

pharma



Constant Normal Level of PTH is Optimal - FDA Perspective^{1,2}



current standard of care (vitamin D and calcium

supplements)Normalization of urinary

Continuous infusion of PTH

Normalization of serum

calcium and phosphate

Complete removal of

demonstrated^{3,4}:

.

•

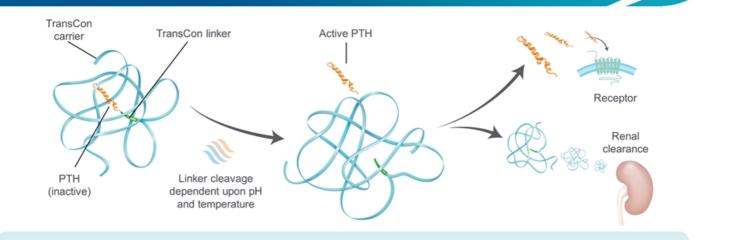
 ^{1,2} FDA presentation: Natpara Advisory Committee, September 12, 2014; Clin Pharmacol Ther. 2019 105(3):710
 ^{3,4} J Clin Endo Metab 2012 97(2):391–399; J Pediatr 2014 165(3):556-563

All product candidates are investigational. For investor communication only. Not for use in promotion or product commercialisation.

calcium



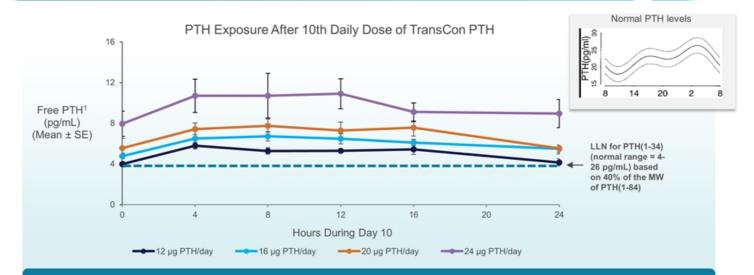
TransCon PTH Design



- TransCon PTH is a sustained-release prodrug designed to provide stable PTH levels in the physiological range for 24 hours/day
- TransCon PTH designed to normalize blood and urinary calcium levels, serum phosphate and bone turnover



Phase 1: PK Data Support Infusion-like Profile over 24 Hours



TransCon PTH daily dosing provided a flat infusion-like profile of released PTH at day 10

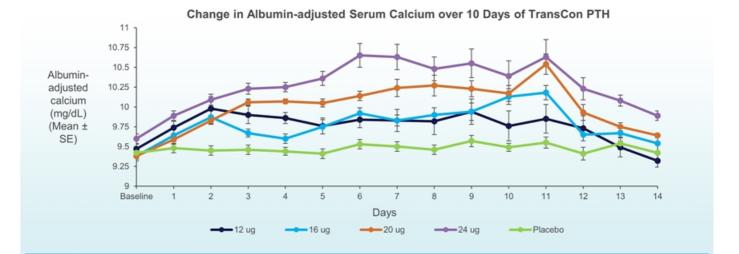
¹ PTH measured as Free PTH(1-34) and Free PTH(1-33) Analyses from TransCon PTH Phase 1 trial; data not shown for doses <12 µg/day, as levels of Free PTH are BLQ.

All product candidates are investigational. For investor communication only. Not for use in promotion or product commercialisation.



43 Poster presented at ECTS 2019

Dose-Dependent Increase of Serum Calcium

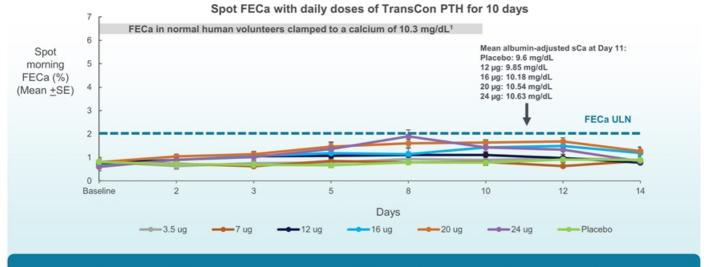


TransCon PTH daily dosing for 10 days provided dose-dependent increase of serum calcium, with more stable calcium levels over the day

Analyses from TransCon PTH Phase 1 trial; doses <12 µg/day not shown as no significant increase in calcium at these doses. Poster presented at ECTS 2019



Control of Urinary Calcium Despite Mild Hypercalcemia with Multiple Doses



TransCon PTH demonstrated potent PTH-mediated renal Ca reabsorption

¹ J Clin Endocrinol Metab 2001, 86(4): 1525-1531 Poster presented at ECTS 2019

Phase 1: Adverse Event and Immunogenicity Summary

- Generally well-tolerated
- 2 placebo subjects (vs. 0 active subjects) discontinued due to SAEs
- 4 subjects experienced SAEs, all of which were unrelated to study drug or placebo
 - SAD: 1 placebo subject ("bacteremia") (withdrew)
 - 1 active (12 µg) subject ("catheter site phlebitis")
 - MAD: 1 placebo subject ("catheter site phlebitis") (withdrew) 1 active (12 µg/day) subject ("post-viral neutropenia")
- No PTH antibodies were seen

46

- Dose-limiting toxicity (DLT) was not reached in the highest SAD cohort (124 µg)
- DLT (vasodilatory AEs) was reached in the highest MAD cohort (24 µg/day), in 4/8 (50%) active vs 2/2 (100%) placebo subjects



TransCon PTH Phase 2 Trial D	Design			
	vith HP currently receiving standard ctive vitamin D + calcium)			
Blinded Treatment (4 weeks)	Open-Label Extension			
Screening ≤4 weeksNO TZ TransCon PTH 15 μg/dayTransCon PTH 18 μg/dayTransCon PTH 18 μg/dayTransCon PTH 21 μg/day	TransCon PTH Titration & Stable Dosing			
Placebo	TransCon PTH Individual Dosing (6 – 30 μg/day)			
Primary Composite Endpoint (4 weeks)	Key Secondary Endpoints (4 weeks)			
Proportion of subjects with:	 Primary composite and taking ≤500 mg/day calcium 			
 Normal serum calcium; and 	Additional Endpoints ≥4 weeks			
 Normal FeCa (or at least 50% decrease from baseline); and 	 PRO* measures (HPES: a disease-specific PRO for HP) 			
 Off active vitamin D; and 	 Nephrolithiasis, nephrocalcinosis, vascular calcification, ER/urgent care visits and hospitalizations 			
 Taking ≤1,000 mg/day calcium 	 BMD and TBS by DXA, bone turnover markers, 24-hour urine calcium excretion (in extension only) 			
47 * PRO = patient-reported outcome	All product candidates are investigational. For investor communication ascendis only. Not for use in promotion or product commercialisation.			

Expanded Phase 2 Trial and Open-label Extension Trial

- Implemented addendum to protocol to expand and expedite enrollment in the U.S. for subjects affected by the NATPARA[®] recall
- Subjects from fixed-dose PaTH Forward Trial roll over to the open-label extension with individually optimized TransCon PTH dosing to evaluate long-term safety and efficacy
- Long-term data from open-label extension evaluates a composite endpoint. Evaluating proportion of subjects with:
 - Normal serum calcium; and
 - Off active vitamin D; and

48

- Taking ≤500 mg/day calcium; and
- Normal 24-hour urine calcium excretion (or at least 50% decrease from baseline)

PaTH Forward Update

- Sites in Canada, Denmark, Germany, Italy, Norway and U.S.
 - Addendum implemented in the U.S.
- Screening completed with expected enrollment of ~55 subjects
- To date, no dropouts in the double-blind portion of PaTH Forward
- Preliminary data on first 8 subjects completing 4 weeks follow-up in open-label extension¹
 - All subjects are completely off current standard of care
 - 8 of 8 subjects no longer require active vitamin D
 - 7 of 8 subjects no longer require calcium supplements (one subject taking < 500 mg calcium)
- Top-line phase 2 data expected by end of March 2020²
- Six-month data from open-label extension expected Q3 2020

Original treatment assignment remains blinded
 ¹ Original treatment +/- two weeks

Simple Pen Injector in Phase 2

Key Features

- Simple operation
- Three multi-use pens with three different strengths (6, 9, 12 μg; 15, 18, 21 μg; 24, 27, 30 μg)
- Ready-to-use liquid formulation, room temp stability for 14 days
- Low injection volume (≤0.1 mL)
- · Small (31G), short (5 mm) safety pen needle



Pen injector planned for commercial launch being used in phase 2 POTHFORWORD

ascendis

pharma





TransCon PTH: Developing a "True" Replacement Therapy

- Phase 1 data support infusion-like profile of TransCon PTH as a "true" replacement therapy for HP, building on established approach to treat short-term symptoms and long term complications
- Screening completed for PaTH Forward phase 2 trial in adult HP subjects with simple ready-to-use injector pens; top-line data expected Q1 2020, followed by long-term extension trial data Q3 2020
- Carcinogenicity study waiver granted in the U.S. and EU
- TransCon PTH Phase 2 trial expanded to allow easier and faster enrollment of subjects previously treated with NATPARA[®]
 - Maximizing enrollment to demonstrate substantial evidence of effectiveness
- On track to initiate global phase 3 trial in North America, Europe and Asia Q4 2020
- Disease burden validates potential market opportunity for TransCon PTH

All product candidates are investigational. For investor communication only. Not for use in promotion or product commercialisation.





52

TransCon CNP: The New Frontier of Growth Biology

TransCon CNP: The New Frontier of Growth Biology

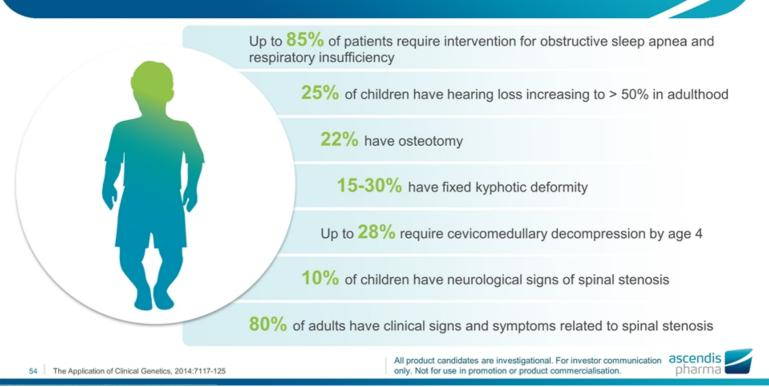
- C-type natriuretic peptide (CNP) is a promising therapeutic pathway for treating growth failure and dwarfism
 - Inhibits the overactive signalling resulting from both ligand-dependent and independent signalling through the mutated FGFR3 receptor causing achondroplasia
- Due to its very short half-life (2-3 minutes), CNP has historically not been a druggable target, as prolonged exposure is required for improved growth
- Phase 1 data support the TransCon CNP Target Product Profile

TransCon CNP may provide benefit in several growth disorders — as monotherapy, and potentially in combination with TransCon hGH

All product candidates are investigational. For investor communication only. Not for use in promotion or product commercialisation.



Achondroplasia: High Morbidity

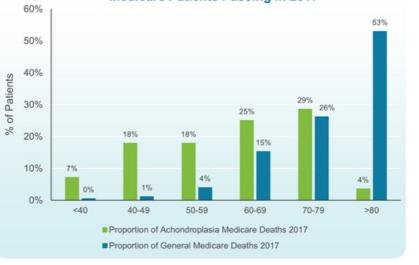


Achondroplasia: Higher Mortality

Preliminary analysis shows among achondroplasia patients a median age of death of 60 years – consistent with the published literature

Markedly higher rates of death in these patients compared to the overall Medicare population, especially among patients <70 years

Analysis courtesy of Trinity Partners: Trinity Partners Medicare Analysis. Results are preliminary and achondroplasia vs overall Medicare patients have not been risk 51 adjusted. Age of Death for Achondroplasia vs General Medicare Patients Passing in 2017

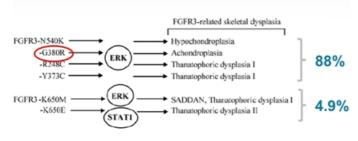


All product candidates are investigational. For investor communication only. Not for use in promotion or product commercialisation.

ascendis pharma

Mutations leading to different Skeletal Dysplasias¹

Different Conformations of the FGFR3 G380R mutated dimer²





Downstream inhibition required to inhibit ligand-independent signaling

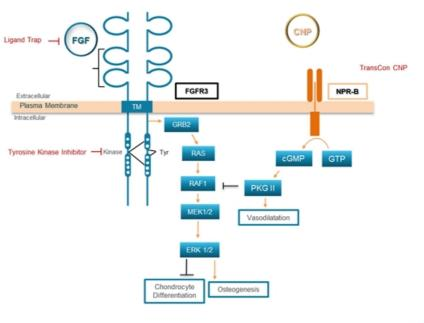
¹ Adapted from: PLoS ONE, 2008, 3(12), e3961 ²J. Biological Chemistry, 285 pp 30103-30113



Achondroplasia Signaling Defect is Well Understood¹

TransCon CNP continuously inhibits abnormal FGFR3 signaling, restoring proliferation and differentiation of chondrocytes to rebalance bone growth

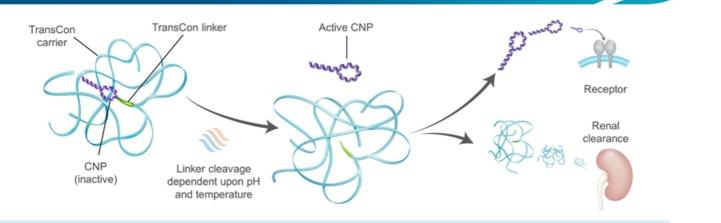
CNP does not alter the function of FGF receptors or change endogenous levels of FGF ligands, reducing the risk of interfering with normal FGF biology



57 Adapted from Current Opin Pediatrics 2010; 22:516-523



TransCon CNP Design

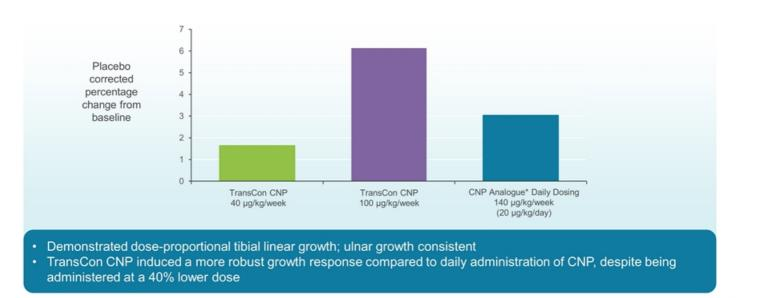


- TransCon technology is designed to provide effective shielding of CNP:
- From neutral endopeptidase degradation in subcutaneous tissue and blood compartment
- Minimize binding of TransCon CNP to the NPR-C receptor
- Reduce binding of TransCon CNP to the NPR-B receptor in vasculature to avoid hypotension
- · CNP liberated from TransCon CNP maintains small enough size to allow penetration into growth plates

All product candidates are investigational. For investor communication	ascendis	1
only. Not for use in promotion or product commercialisation.	pharma	

Juvenile Healthy Monkey Growth Study

Tibial growth at 6 months (n=4/group)

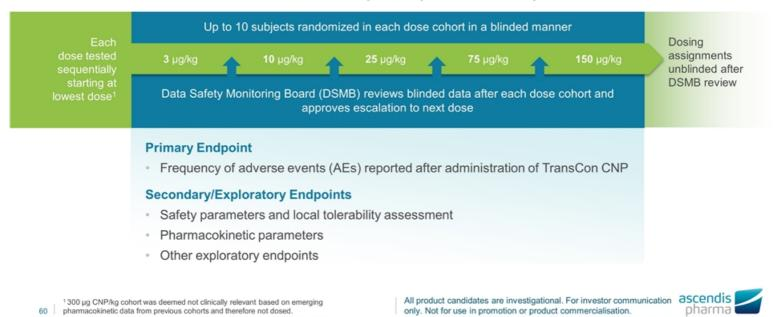


* Refers to a synthesized molecule with a half-life of ~20 mins prepared by Ascendis 59 Pharma All product candidates are investigational. For investor communication only. Not for use in promotion or product commercialisation.

ascendis pharma

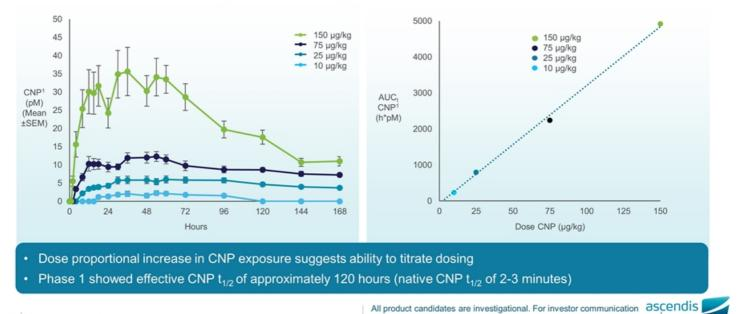
Phase 1 Trial Design

45 healthy adult male subjects TransCon CNP vs. placebo (4:1 randomization)



Dose Proportional CNP Exposure For 1 Week

TransCon CNP 10, 25, 75 and 150 µg/kg (n=5-8/group)



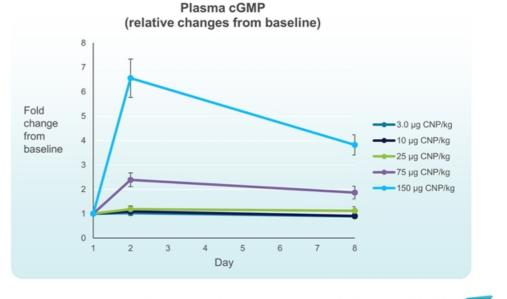
⁶¹ CNP measured as CNP-38

All product candidates are investigational. For investor communication only. Not for use in promotion or product commercialisation.

pharma

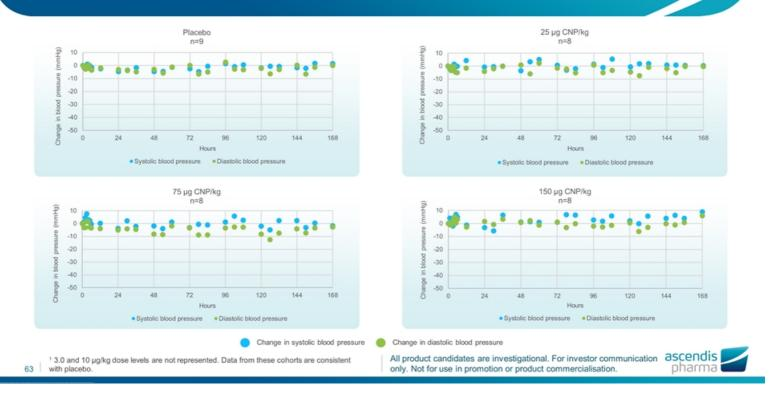
Dose Dependent cGMP¹ Response Demonstrated Receptor Engagement For 7 Days

- cGMP is a secondary messenger of NPR-B activation by CNP
- cGMP levels correlate with TransCon CNP PK profile

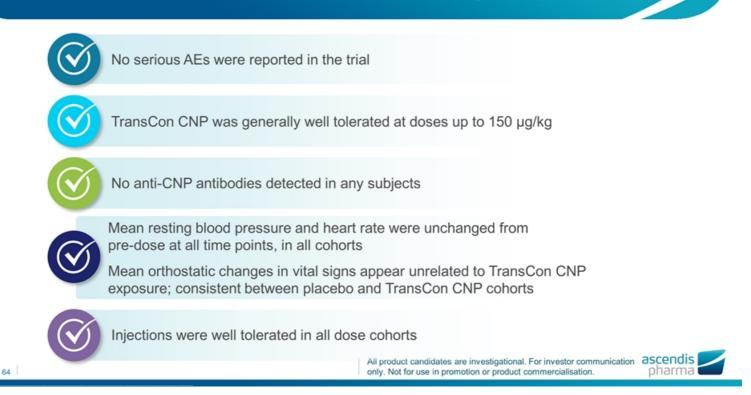


62 CGMP=cyclic guanosine monophosphate.

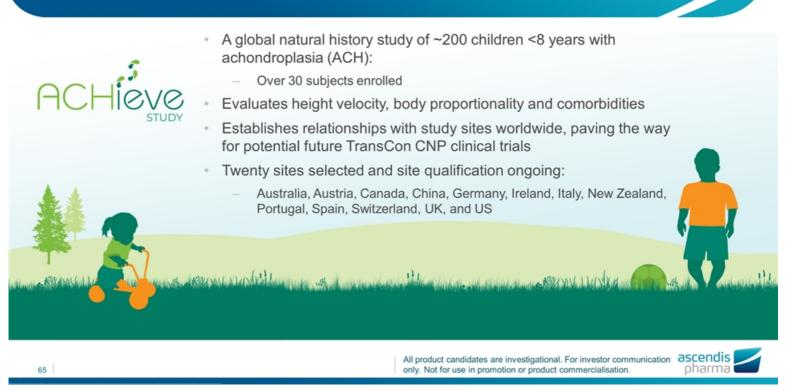
Mean Resting Blood Pressure Unchanged from Predose¹

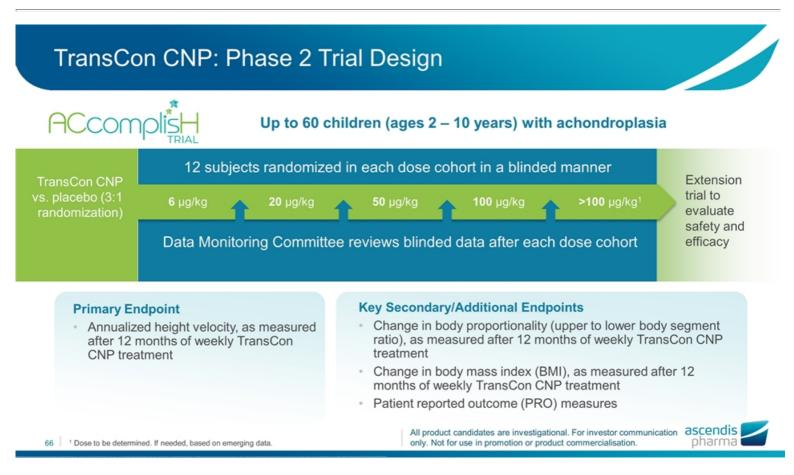


TransCon CNP: Adverse Event and Immunogenicity Profile

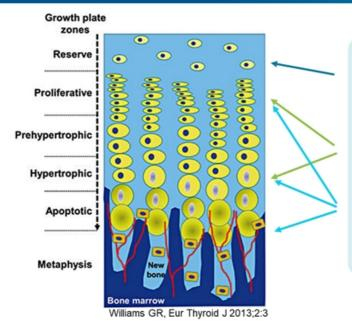


ACHieve Ongoing and Enrolling





Growth Biology: Rationale for Combination Effects of Different Pathways



Sources: Endocrine Reviews 1987 8 426–438. Endocrine Connections (2018) 7, R212–R222. 67 J Mol Endocrinol. 2014; 53(1): T1–T9. **hGH** acts directly on pre-chondrocytes in the growth plate, driving differentiation into chondrocytes required for sustained growth. hGH also stimulates local production of IGF-1

IGF-1 stimulates chondrocyte proliferation, hypertrophy and survival

CNP stimulates chondrocyte proliferation, hypertrophy, differentiation, and increases in extracellular matrix formation



TransCon CNP: Pursuing New Frontier of Growth Biology

- C-type natriuretic peptide (CNP) pathway has demonstrated clinical proof of concept
 - Short half-life of native CNP (2-3 minutes) limits therapeutic use
- TransCon CNP provides continuous CNP exposure 24 hours a day, seven days a week to balance constantly activated FGFR3 pathway, aiming to restore normal growth
- In phase 1, TransCon CNP demonstrated
 - Effective CNP t_{1/2} of approximately 120 hours
 - No serious AEs, no impact on resting blood pressure or heart rate, no downregulation of endogenous CNP production; no anti-CNP antibodies
- ACHieve natural history study and ACcomplisH phase 2 trial (ages 2 10 years) initiated, with 0 escalation of sequential dose cohorts in ACcomplisH throughout 2020
- Expansion of clinical program in China through VISEN Pharmaceuticals
 - ACHieve initiated; ACcomplisH China expected to be initiated Q4 2020
- Potential for significant impact on patients' lives, including height and comorbidities

All product candidates are investigational. For investor communication ascendis only. Not for use in promotion or product commercialisation.







Vision in Oncology

- Create best-in-class oncology therapies by applying systemic and intratumoral TransCon technologies for clinically validated pathways
- Improve outcomes upon validated mechanisms that are currently limited by suboptimal efficacy and systemic toxicity
 - Apply Ascendis' unique algorithm for product innovation to oncology development
- Build a diversified high-value pipeline addressing multiple indications
 - Expect to file first IND or equivalent Q4 2020
- Enable rapid path to global commercialization, including through mutuallybeneficial collaborations as needed

All product candidates are investigational. For investor communication ascendis only. Not for use in promotion or product commercialisation.



Potential to Impact Efficacy, Safety and Practicality of Both Systemic and Intratumoral Cancer Treatments

- Applying TransCon technologies to clinically validated mechanisms to develop differentiated and potentially best-in-class products
 - Large number of validated oncology targets with known limitations
 - Applicable for diverse drug classes and mechanisms of action
 - Enable both systemic and intratumoral (IT) approaches

71

Advancing a diversified high-value pipeline



All product candidates are investigational. For investor communication a only. Not for use in promotion or product commercialisation.







IL-2: Validated Cytokine with Suboptimal Receptor Binding and PK Properties

Suboptimal receptor binding

- Two receptors: IL-2R $\alpha/\beta/\gamma$ and IL-2R β/γ
- α/β/γ receptor activates Tregs and endothelial cells, reducing efficacy and increasing risk of capillary leak syndrome

Suboptimal PK

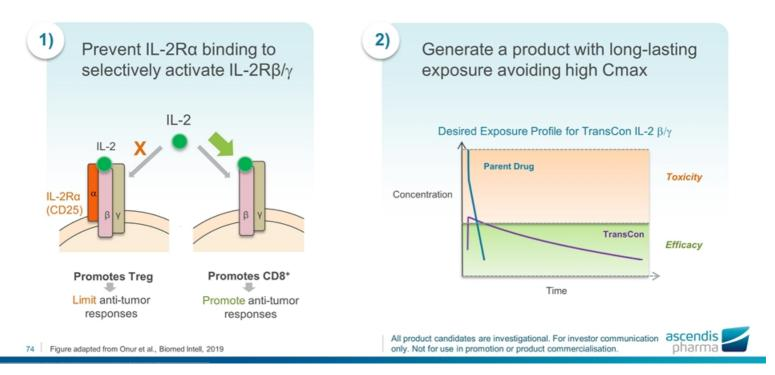
- Short half life of IL-2 (~1.5 h)
- High Cmax and pulsatile dosing drive adverse events

- Several IL-2 approaches in development
- To our knowledge, none have fully solved both shortcomings of IL-2

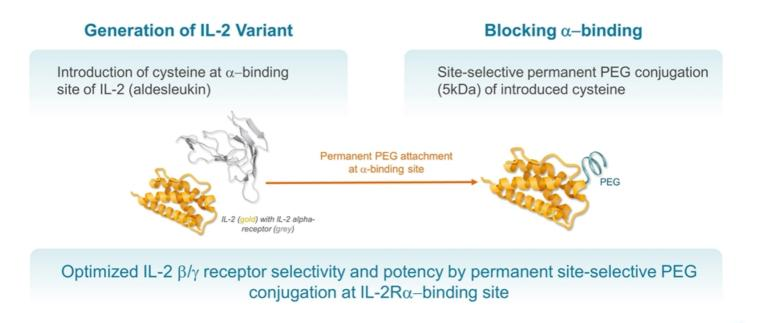
All product candidates are investigational. For investor communication only. Not for use in promotion or product commercialisation.



Next Generation IL-2: Designed for Desired Receptor Binding and Exposure

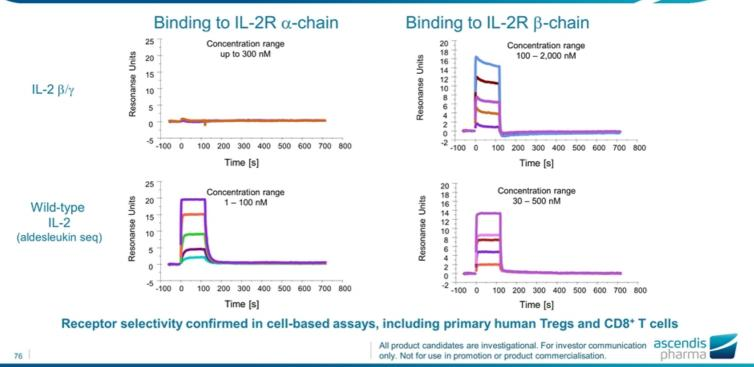


Design of TransCon IL-2 β/γ: 1) Designed for Desired Receptor Binding

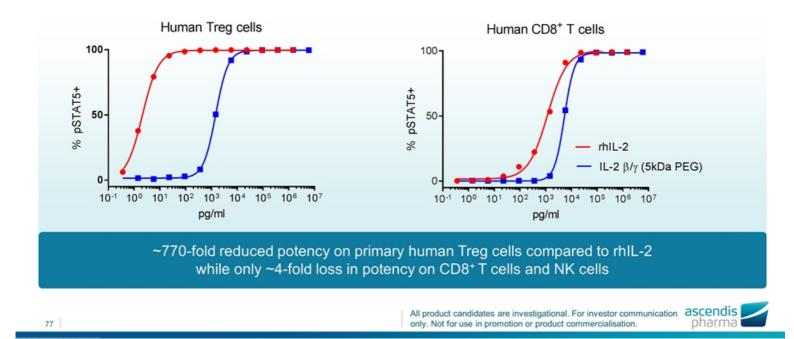


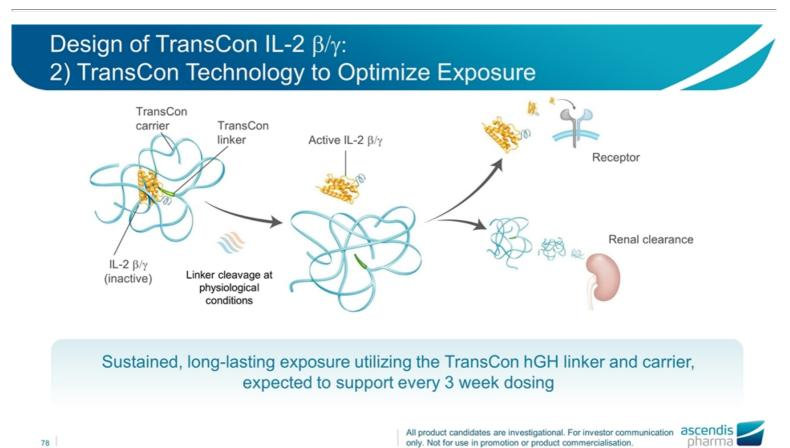


Permanently PEGylated IL-2 β/γ Demonstrated Low Binding to IL-2R α , while Retaining Binding to IL-2R β



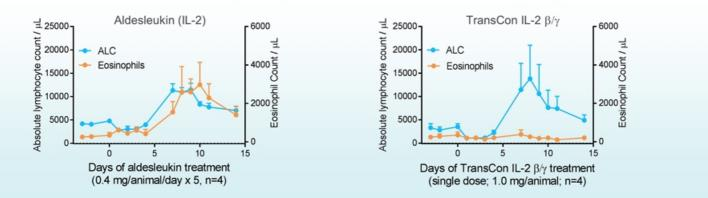
IL-2 β/γ – Desired Receptor Selectivity Demonstrated





TransCon IL-2 β/γ – Prolonged Activity and Receptor Selectivity Demonstrated in Cynomolgus Monkeys

A single 1 mg dose/animal (~0.1 mg/kg) TransCon IL-2 β/γ resulted in >3-fold enhancement of Lymphocyte Counts, Minimal Effect on Eosinophils Compared to Aldesleukin in Cynomolgus Monkeys



- Single dose provided >3-fold and prolonged enhancement of lymphocyte counts supporting Q3W dosing
- Well tolerated in monkeys with low risk of vascular leak syndrome; minimal effect on eosinophils¹
- · Monotherapy and combination anti-tumor activity observed in mice

79 Rand et al., JCI, 1991; Van Haelst Pisani C et al., Blood, 1991

All product candidates are investigational. For investor communication only. Not for use in promotion or product commercialisation.

TransCon IL-2 β/γ - Summary

80

- Designed to fully solve the limitations of IL-2
 - Optimized receptor binding and exposure
 - Selective activation of IL-2R β/γ observed
- Potential for best-in-class IL-2 molecule across multiple tumor types
 - Potent expansion and activation of CD8⁺ T cells and NK cells in vivo
 - Monotherapy and combination anti-tumor activity observed in mice
 - Prolonged lymphocyte expansion in cynomolgus monkeys observed
 - Single dose provided >3-fold and prolonged enhancement of lymphocyte counts supporting Q3W dosing
 - Receptor selectivity with low activation of eosinophils and Treg cells observed in monkeys; no dose limiting toxicity

All product candidates are investigational. For investor communication ascendis only. Not for use in promotion or product commercialisation.



Ô

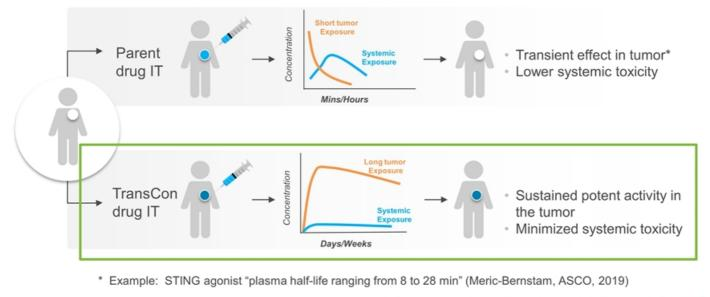
81

Oncology Product Candidate



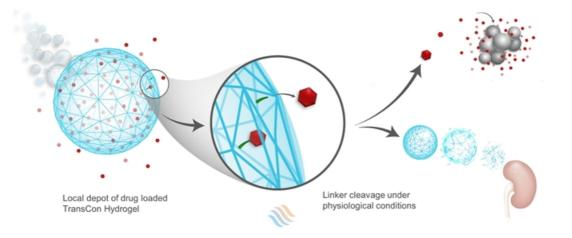
Potential to Transform Efficacy, Safety and Practicality of Intratumoral Treatments

TransCon expected to provide weeks of drug exposure in the tumor, with minimal systemic toxicity





Resiguimod Loaded onto TransCon Hydrogel for Intratumoral Sustained Delivery



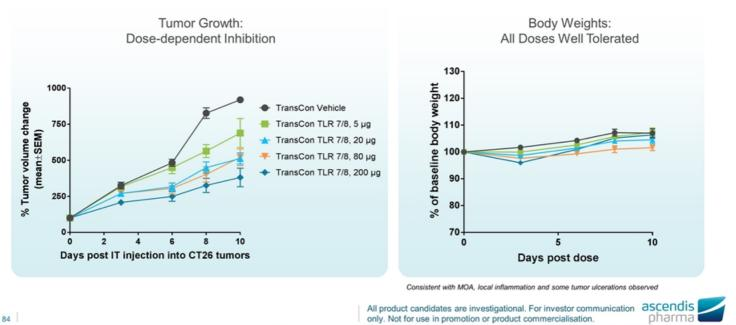
 Resignimod transiently conjugated to TransCon Hydrogel carrier, designed to provide sustained local release of unmodified parent drug

83

 Designed to provide sustained activation of tumoral myeloid lineages driving tumor antigen release/presentation and induction of immune stimulatory cytokines

All product candidates are investigational. For investor communication	ascendis 🥏	
only. Not for use in promotion or product commercialisation.	pharma 💳	

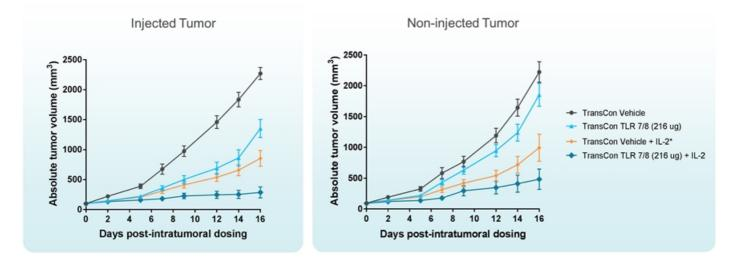
Dose-dependent Tumor Growth Inhibition Following a Single IT Injection of TransCon TLR 7/8 Agonist



Single IT Dosing

Single-dose of TransCon TLR7/8 Agonist Triggered Abscopal Anti-Tumor Inhibition and Enhanced Anti-tumor Effects of IL-2

Single IT Dosing

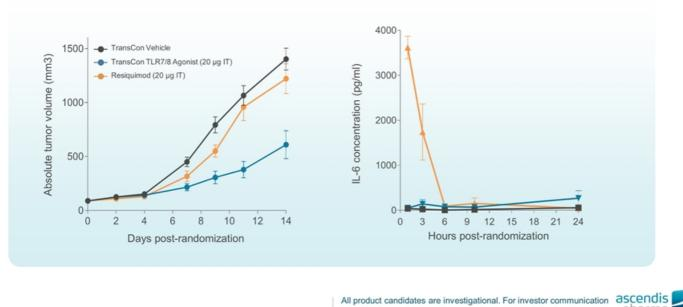


85 *IL-2 dosed at 20 ug twice daily on days 0-4, once daily on days 8-12

ascendis All product candidates are investigational. For investor communication only. Not for use in promotion or product commercialisation.

pharma

A Single Dose of TransCon TLR7/8 Agonist Mediated Potent Tumor Growth Inhibition with Minimal Systemic Cytokine Release



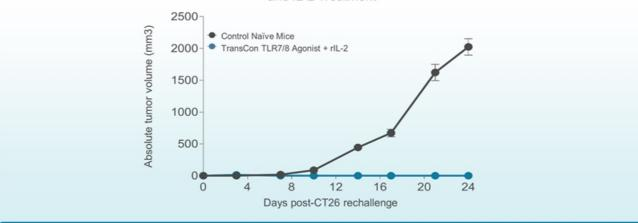
only. Not for use in promotion or product commercialisation.

pharma

Tumor Growth Inhibition (CT26) with Low Systemic Cytokine Induction

A Single Dose of TransCon TLR7/8 Agonist with IL-2 Treatment Induced Immunological Memory and Prevented Tumor Grow Upon Rechallenge





Three out of seven mice treated with TransCon TLR7/8 Agonist + IL-2 experienced complete regressions in injected and non-injected tumors. The mice were rechallenged with CT26 tumor cells two months after treatment and observed for tumor growth. Naïve mice were used as controls. Tumor volumes are represented as mean +/- SEM.

All product candidates are investigational. For investor communication only. Not for use in promotion or product commercialisation.

ascendis

pharma

TransCon TLR 7/8 Agonist - Summary

88

- Offers a new treatment paradigm for intratumoral sustained delivery with potential for superior efficacy and safety
 - Single intratumoral dose potentially provides exposure for weeks/months
 - Dramatically altered ratio of anti-tumor vs systemic effects when compared to equimolar dose of parent drug
 - Complete tumor regressions, including abscopal effects, and immunological memory against rechallenge observed
 - Well tolerated in cynomolgus monkeys at all doses tested, up to 250 ug/animal
 - Potential to enable efficacy with dosing interval of months

All product candidates are investigational. For investor communication only. Not for use in promotion or product commercialisation.







Efficacy

 Better tolerated approaches are needed to enable sufficient tumor exposure and new combination approaches

Safety

 Lower systemic exposure expected to enable aggressive multiagent therapies

New Indications

- Patients on poorly tolerated combos
- Enable intratumoral mechanisms not achievable via oral route
- CNS tumors

90

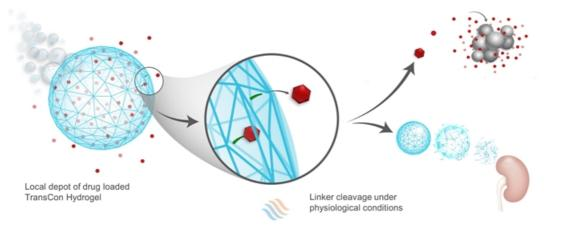
TransCon VEGF-TKI

Tumor-localized, sustained release aiming for mechanisms and efficacy not achievable by oral alternatives

All product candidates are investigational. For investor communication only. Not for use in promotion or product commercialisation.



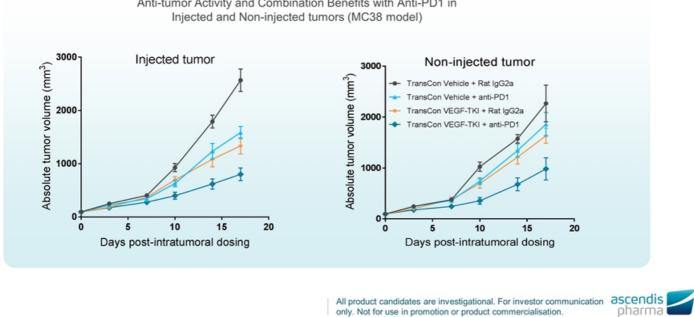
TramsCon VEGF-TKI: Axitinib Loaded onto TransCon Hydrogel for Intratumoral Sustained Delivery



- Axitinib transiently conjugated to TransCon Hydrogel carrier, designed to provide sustained release of unmodified axitinib
- Designed to provide sustained modulation of the tumor microenvironment with potential for direct anti-tumor effects

All product candidates are investigational. For investor communication only. Not for use in promotion or product commercialisation.

Single Dose of TransCon VEGF-TKI Allowed for Combination Benefits with anti-PD-1 in Injected and Non-injected Tumors



Anti-tumor Activity and Combination Benefits with Anti-PD1 in

TransCon VEGF-TKI – Summary

- New approach to modulation of tumor microenvironments, with the potential for direct anti-tumor effects
 - TransCon Hydrogels generated for sustained release of axitinib
 - Potent anti-tumor effects in mice observed, including combination benefits with checkpoint blockade
 - Slow intratumoral release expected to enable mechanisms not achievable by oral administration
 - Potential to enable combinations with aggressive therapeutic regimens in multiple indications, including CNS tumors

All product candidates are investigational. For investor communication ascendis only. Not for use in promotion or product commercialisation.

pharma



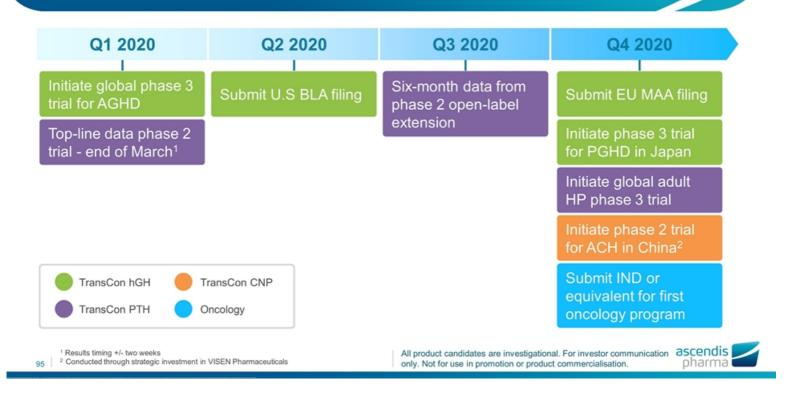
Oncology Summary

- Best-in-class potential using systemic and intratumoral TransCon technologies
 - Preclinical anti-tumor proof-of-concept demonstrated with small molecules, cytokines and antibodies
 - TransCon intratumoral technologies acceptance into the FDA's Emerging Technology Program
- Differentiated product candidates with potential in multiple indications
 - $\ \ \text{TransCon IL-2} \ \beta/\gamma$

- TransCon TLR7/8 Agonist
- TransCon VEGF-TKI
- Potent anti-tumor effects of TransCon oncology candidates demonstrated in preclinical studies
- First IND or equivalent expected to be filed Q4 2020
- Over 20 patents and applications in support of TransCon oncology candidates



Selected 2020 Expected Milestones





Ascendis Pharma A/S Provides Pipeline Update and Reviews Progress Towards Vision 3x3 at 38th Annual J.P. Morgan Healthcare Conference

COPENHAGEN, Denmark, January 12, 2020 (GLOBE NEWSWIRE) – Ascendis Pharma A/S (Nasdaq: ASND), a biopharmaceutical company that utilizes its innovative TransCon[™] technologies to address significant unmet medical needs, will provide an outlook for 2020 and review progress towards Vision 3x3, the company's strategic roadmap through 2025 to achieve sustainable growth at the 38th Annual J.P. Morgan Healthcare Conference in San Francisco.

"2019 was a transformative year for Ascendis Pharma. For our endocrinology rare disease portfolio, we were successful in our first phase 3 trial for a TransCon product candidate, TransCon hGH, and we advanced two other programs globally into phase 2. In addition, we established oncology as our second therapeutic area with a highly-differentiated pipeline leveraging the TransCon technology," said Jan Mikkelsen, Ascendis Pharma's President and Chief Executive Officer. "As groundbreaking as 2019 was for Ascendis, it was only the beginning of our path to build a leading fully-integrated global biopharma company. We are on track with our Vision 3x3 goals to deliver multiple sources of sustainable growth as we seek to make a meaningful difference in patients' lives."

Pipeline Updates and 2020 Outlook

- TransCon hGH: TransCon hGH is an investigational long-acting prodrug of human growth hormone (hGH) in phase 3 development as a onceweekly treatment for growth hormone deficiency (GHD). TransCon hGH releases unmodified somatropin and has demonstrated a statistically significant increase in height velocity compared to a daily hGH in the phase 3 heiGHt Trial:
 - Ascendis Pharma recently held two pre-BLA meetings with the U.S. Food and Drug Adminstration (FDA) to review its Chemistry, Manufacturing and Controls (CMC), and clinical/non-clinical packages for TransCon hGH as a potential treatment for pediatric GHD. The company is on track to file a Biologics License Application with the FDA in the second quarter. A Marketing Authorisation Application to the European Medicines Agency is planned to follow in the fourth quarter.
 - Long-term data presented from the ongoing enliGHten Trial (long-term extension) continued to demonstrate statistically superior growth
 of subjects treated with once-weekly TransCon hGH in the heiGHt Trial who continued into enliGHten, compared to those who started
 treatment with daily Genotropin[®] and switched to TransCon hGH after one year. The adverse event profile of TransCon hGH, which was
 comparable to Genotropin in the phase 3 heiGHt Trial, was consistent across the phase 3 clinical trials.
 - The company plans to submit regulatory filings to initiate a global, phase 3 clinical trial in adult GHD during the first quarter, and to initiate a trial in pediatric GHD in Japan during the fourth quarter.
- **TransCon PTH**: TransCon PTH is an investigational long-acting prodrug of parathyroid hormone (PTH) in development as a once-daily replacement therapy for hypoparathyroidism (HP) designed to replace

PTH at physiologic levels for 24 hours each day and fully address all aspects of the disease:

- Following completion of screening of subjects in the recently expanded phase 2 PaTH Forward Trial, Ascendis intends to enroll
 approximately 55 subjects in the trial. The company expects to report top-line results from the trial around the end of March 2020, with
 six-month data from the open-label extension phase expected in the third quarter.
- Preliminary data presented from the first eight subjects who completed four weeks of follow-up in the open-label extension portion of the phase 2 PaTH Forward Trial reinforce the company's target product profile for TransCon PTH as a promising new potential therapy for HP in the absence of standard of care.
- The company plans to submit regulatory filings to initiate a global, phase 3 clinical trial in adults with HP during the fourth quarter.
- TransCon CNP: TransCon CNP is an investigational long-acting prodrug of CNP in development as a therapy for children with achondroplasia, the most common form of dwarfism, for which there is no FDA-approved treatment. TransCon CNP is designed to provide continuous exposure of CNP at safe, therapeutic levels via a single, weekly subcutaneous dose:
 - Ascendis is conducting the phase 2 ACcomplisH Trial of TransCon CNP in children (ages 2-10 years) with achondroplasia and plans to
 escalate sequential dose cohorts throughout 2020.
 - The company is expanding the TransCon CNP program in China through its strategic investment in VISEN Pharmaceuticals, with initiation of a second phase 2 trial in children with achondroplasia during the fourth quarter.
- Oncology: Ascendis continues to advance a pipeline of multiple pre-clinical programs in oncology by applying both systemic and sustained localized TransCon technologies for clinically validated pathways:
 - Additional data from non-human primate studies demonstrated that a single dose of TransCon IL-2 ß/g provided biased receptor binding
 and prolonged enhancement of lymphocyte counts, suggesting feasibility of every three week dosing and reduced risk of toxicity.
 - Ascendis Pharma's innovative TransCon technology for sustained localized release intratumorally (IT) was accepted to participate in the
 FDA's Emerging Technology Program. The program provides for enhanced interactions and dialogue with the FDA to discuss, identify and
 resolve potential technical and CMC regulatory questions related to the TransCon sustained IT programs prior to filing regulatory
 submissions.
 - The company plans to file an IND or equivalent for its first oncology program in 2020, furthering the goal to create best-in-class oncology therapeutics.

Presentation at J.P. Morgan Healthcare Conference on Monday, January 13

Live webcasts of the J.P. Morgan presentation and associated Question & Answer session will be available in the Investors and News section of the Ascendis Pharma website at:

https://investors.ascendispharma.com/events/event-details/38th-annual-jp-morgan-healthcare-conference

The presentation will begin at 8:00 a.m. Pacific Time, followed by the Question & Answer session at 8:30 a.m. A webcast replay will also be available for 30 days.

The company's corporate investor presentation and slides from the J.P. Morgan presentation are also available in the Investors and News section.

About Ascendis Pharma A/S

Ascendis Pharma is applying its innovative platform technology to build a leading, fully integrated biopharma company focused on making a meaningful difference in patients' lives. Guided by its core values of patients, science and passion, the company utilizes its TransConTM technologies to create new and potentially best-in-class therapies.

Ascendis Pharma currently has a pipeline of three independent endocrinology rare disease product candidates in clinical development and is advancing oncology as its second therapeutic area of focus. The company continues to expand into additional therapeutic areas to address unmet patient needs.

Ascendis is headquartered in Copenhagen, Denmark, with additional offices in Heidelberg, Germany and Palo Alto, California.

For more information, please visit <u>www.ascendispharma.com.</u>

Forward-Looking Statements

This press release contains forward-looking statements that involve substantial risks and uncertainties. All statements, other than statements of historical facts, included in this press release regarding our future operations, plans and objectives of management are forward-looking statements. Examples of such statements include, but are not limited to, statements relating to (i) our expectation to file a Biologics License Application with the U.S. FDA in the second guarter of 2020 and a Marketing Authorisation Application to the European Medicines Agency in the fourth guarter of 2020 for TransCon hGH, (ii) our plans to submit regulatory filings to initiate a global, phase 3 clinical trial in adult GHD during the first quarter of 2020, and to initiate a trial in pediatric GHD in Japan during the fourth quarter of 2020 for TransCon hGH, (iii) our intentions to enroll additional subjects in the expanded phase 2 PaTH Forward Trial and to report top-line results from the trial around the end of March 2020, and additional six-month data from the open label extension phase of the trial in the third quarter of 2020, (iv) our plans to submit regulatory filings to initiate a global, phase 3 clinical trial in adults with HP during the fourth quarter of 2020 for TransCon PTH, (v) our expectation to escalate sequential dose cohorts in the phase 2 ACcomplisH Trial of TransCon CNP throughout 2020, (vi) our expectation that VISEN Pharmaceuticals will initiate a second phase 2 trial in children with achondroplasia during the fourth quarter of 2020 for TransCon CNP, (vii) our plans to file an IND or equivalent for our first oncology program in 2020, (viii) our ability to apply our platform technologies to build a leading, fully integrated biopharma company, (ix) our expectations regarding our ability to create potentially best-in-class therapies and (x) our product pipeline. We may not actually achieve the plans, carry out the intentions or meet the expectations or projections disclosed in the forward-looking statements and you should not place undue reliance on these forward-looking statements. Actual results or events could differ materially from the plans, intentions, expectations and projections disclosed in the forward-looking statements. Various important factors could cause actual results or events to differ materially from the forward-looking statements that we make, including the following: our ability

to apply our TransCon technology to the therapeutic area of oncology; unforeseen safety or efficacy results in our TransCon hGH, TransCon PTH and TransCon CNP or other development programs; unforeseen expenses related to the development of TransCon hGH, TransCon PTH and TransCon CNP or other development programs, general and administrative expenses, other research and development expenses and our business generally; delays in the development of TransCon hGH, TransCon PTH and TransCon CNP or other development of TransCon hGH, TransCon PTH and TransCon CNP or other development programs related to manufacturing, regulatory requirements, speed of patient recruitment or other unforeseen delays; dependence on third party manufacturers to supply study drug for planned clinical studies; and our ability to obtain additional funding, if needed, to support our business activities. For a further description of the risks and uncertainties that could cause actual results to differ from those expressed in these forward-looking statements, as well as risks relating to our business in general, see our current and future reports filed with, or submitted to, the U.S. Securities and Exchange Commission (SEC), including our Annual Report on Form 20-F for the year ended December 31, 2018, which we filed with the SEC on April 3, 2019. Forward-looking statements do not reflect the potential impact of any future in-licensing, collaborations, acquisitions, mergers, dispositions, joint ventures, or investments we may enter into or make. We do not assume any obligation to update any forward-looking statements, except as required by law.

Ascendis, Ascendis Pharma, the Ascendis Pharma logo, the company logo and TransCon are trademarks owned by the Ascendis Pharma group. ©January 2020 Ascendis Pharma A/S.

Internal contact:

Scott T. Smith Chief Financial Officer (650) 352-8389 ir@ascendispharma.com Media contact: Ami Knoefler Head of Global Communications (650) 739-9952 ack@ascendispharma.com

Investor contact: Patti Bank Westwicke Partners (415) 513-1284 <u>patti.bank@westwicke.com</u>

###