

# TransCon<sup>™</sup> PTH

Top-Line Phase 2 Data from PaTH Forward

April 19, 2020

### Cautionary Note On Forward-Looking Statements

This presentation contains forward-looking statements. All statements other than statements of historical facts contained in this presentation, such as statements regarding our future results of operations and financial position, including our business strategy, prospective products, clinical trial results, product approvals and regulatory pathways, collaborations, timing and likelihood of success, plans and objectives of management for future operations, and future results of current and anticipated products, are forward-looking statements. These forward-looking statements are based on our current expectations and beliefs, as well as assumptions concerning future events. These statements involve known and unknown risks, uncertainties and other factors that could cause our actual results to differ materially from the results discussed in the forward-looking statements. These risks, uncertainties and other factors are more fully described in our reports filed with or submitted to the Securities and Exchange Commission, including, without limitation, our most recent Annual Report on Form 20-F filed with the SEC on April 3, 2020 particularly in the sections titled "Risk Factors" and "Management's Discussion and Analysis of Financial Condition and Results of Operations". In light of the significant uncertainties in our forward-looking statements, you should not place undue reliance on these statements or regard these statements as a representation or warranty by us or any other person that we will achieve our objectives and plans in any specified timeframe, or at all.

Any forward-looking statement made by us in this presentation speaks only as of the date of this presentation and represents our estimates and assumptions only as of the date of this presentation. Except as required by law, we assume no obligation to update these statements publicly, whether as a result of new information, future events or otherwise after the date of this presentation.

This presentation concerns product candidates that are or have been under clinical investigation and which have not yet been approved for marketing by the U.S. Food and Drug Administration, European Medicines Agency or other foreign regulatory authorities. These product candidates are currently limited by U.S. Federal law to investigational use, and no representations are made as to their safety or effectiveness for the purposes for which they are being investigated.



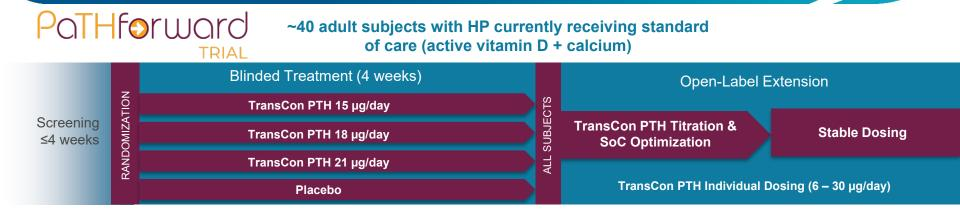
# PaTH Forward Top-Line Data from 4-Week Fixed Dose Period

- PaTH Forward top-line data support TransCon PTH as a potential replacement therapy for adult HP
  - TransCon PTH eliminated standard of care (i.e. off active vitamin D and ≤ 500 mg per day of calcium supplements) in 100% of subjects in the 21 µg/day arm and in 82% of subjects across all dosage arms
  - Both the 21 µg/day arm and the combined TransCon PTH dosage arms showed a statistically significant response for the primary endpoint compared to placebo at 4 weeks
  - TransCon PTH increased mean serum calcium
  - TransCon PTH reduced mean urinary calcium excretion
  - TransCon PTH reduced mean serum phosphate and calcium-phosphate product
- All doses of TransCon PTH were well-tolerated
  - No serious or severe adverse events at any point
  - No treatment-emergent adverse events (TEAEs) led to discontinuation of study drug
  - Overall incidence of TEAEs comparable between TransCon PTH and placebo
- No drop-outs in blinded period



Pathforu

# TransCon PTH Phase 2 Trial Design



#### **Primary Composite Endpoint (4 weeks)**

Proportion of subjects with:

- Normal serum calcium; and
- Normal FECa (or at least 50% decrease from baseline); and
- Off active vitamin D; and
- Taking ≤1,000 mg/day calcium supplements

#### Key Secondary Composite Endpoint (4 weeks)

Primary composite and taking ≤500 mg/day calcium supplements

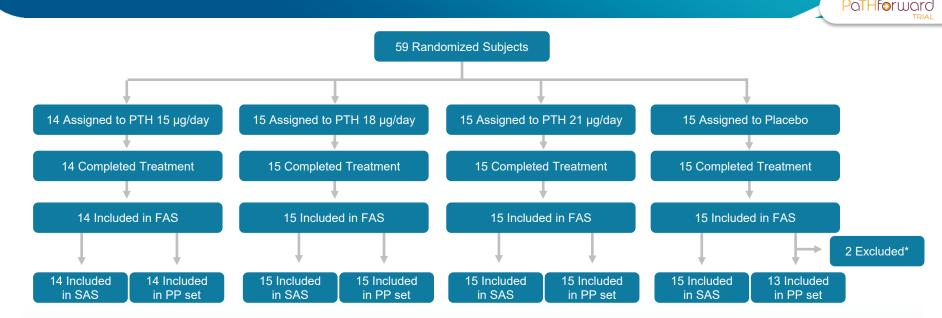
#### Additional Endpoints ≥4 weeks

- PRO\* measures (HPES: a disease-specific PRO for HP)
- Nephrolithiasis, nephrocalcinosis, vascular calcification, ER/urgent care visits and hospitalizations
- BMD and TBS by DXA, bone turnover markers, 24-hour urine calcium excretion (in extension only)

ascendis



# PaTH Forward Trial Profile



- Full Analysis Set (FAS): All randomized subjects who received at least 1 dose of randomized treatment
- Per Protocol (PP): Subjects from FAS who met inclusion/exclusion criteria and completed full double-blind trial period
- Safety Analysis Set (SAS): All randomized subjects who received at least 1 dose of randomized treatment

 $^{\ast}$  Two subjects were excluded because they received < 0.25  $\mu g$  BID of

#### 5 calcitriol (active vitamin D)



# Demographics and Baseline Characteristics – PP

	РТН 15 µg/day (N=14)	РТН 18 µg/day (N=15)	PTH 21 μg/day (N=15)	Total PTH Subjects (N=44)	Placebo (N=13)
Age (years) (n)	14	15	15	44	13
Mean (SD)	47 (13)	47 (11)	54 (11)	49 (12)	50 (13)
Age Group (years) – n (%)					
< 30	1 (7.1)	1 (6.7)	0	2 (4.5)	1 (7.7)
≥ 30 - < 65	11 (79)	14 (93)	13 (87)	38 (86)	11 (85)
≥ 65	2 (14)	0	2 (13)	4 (9.1)	1 (7.7)
Sex at Birth n (%)					
Female	12 (86)	12 (80)	12 (80)	36 (82)	10 (77)
Body Mass Index (kg/m <sup>2</sup> ) (n)	14	15	15	44	13
Mean (SD)	27 (5.7)	29 (3.1)	26 (4.6)	27 (4.6)	28 (3.8)
Menopausal Status – n (%)	12	12	12	36	10
Postmenopausal	4 (33)	4 (33)	5 (42)	13 (36)	3 (30)

All product candidates are investigational. For investor communication only. Not for use in promotion or product commercialisation.

Pathforward

ascendis

onarr

# Demographics and Baseline Characteristics – PP

	PTH 15 μg/day (N=14)	РТН 18 µg/day (N=15)	PTH 21 μg/day (N=15)	Total PTH Subjects (N=44)	Placebo (N=13)
Race – n (%)					
American Indian or Alaska Native	0	0	0	0	0
Asian	0	0	2 (13)	2 (4.5)	0
Black or African American	0	0	0	0	0
Native Hawaiian or Other Pacific Islander	0	0	0	0	0
White	14 (100)	12 (80)	13 (87)	39 (89)	13 (100)
Unknown	0	0	0	0	0
Other	0	3 (20)	0	3 (6.8)	0
Geographic Region – n (%)					
North America	7 (50)	12 (80)	10 (67)	29 (66)	7 (54)
Europe	7 (50)	3 (20)	5 (33)	15 (34)	6 (46)

All product candidates are investigational. For investor communication only. Not for use in promotion or product commercialisation.



Pathforward

7

# HP Disease Characteristics and History – PP

	PTH 15 μg/day (N=14)	PTH 18 μg/day (N=15)	PTH 21 μg/day (N=15)	Total PTH Subjects (N=44)	Placebo (N=13)
Cause of Hypoparathyroidism (HP)					
Acquired from neck surgery	10 (71)	12 (80)	12 (80)	34 (77)	11 (85)
Autoimmune disease	1 (7.1)	0	0	1 (2.3)	0
Idiopathic disease	3 (21)	3 (20)	3 (20)	9 (20)	2 (15)
Duration of HP (Years) (n)	14	15	15	44	13
Mean	12	9.3	12	11	13
Min, Max	1, 39	2, 29	3, 25	1, 39	3, 30
Renal Insufficiency History	1 (7.1)	3 (20)	1 (6.7)	5 (11)	0
Kidney Stones History	2 (14)	1 (6.7)	1 (6.7)	4 (9.1)	4 (31)
Ectopic Calcifications History	0	0	1 (6.7)	1 (2.3)	0
Vascular Calcifications History	0	0	0	0	0
Brain Calcification History	0	0	0	0	0
Cataract History	0	0	0	0	0
Seizure History	1 (7.1)	0	0	1 (2.3)	1 (7.7)





Pathforward

# Baseline HP Supplements – PP

HP Supplements at Baseline collected by eDiary/ Total Daily Dose (TDD)	PTH 15 μg/day (N=14)	РТН 18 µg/day (N=15)	PTH 21 μg/day (N=15)	Total PTH Subjects (N=44)	Placebo (N=13)
Calcium /TDD (mg) (n)	14	14	15	43	13
Mean	1643	2395	2334	2129	1636
Min, Max	500, 4000	900, 8000	500, 4500	500, 8000	800, 3200
Calcium Category, n (%)					
≤ 2000 mg TDD	11 (79)	9 (60)	6 (40)	26 (59)	9 (69)
> 2000 mg TDD	3 (21)	5 (33)	9 (60)	17 (39)	4 (31)
Calcitriol (Active Vitamin D) /TDD (µg) (n)	10	11	13	34	8
Mean	1.025	0.750	0.750	0.831	0.719
Min, Max	0.50, 3.00	0.50, 1.25	0.50, 2.00	0.50, 3.00	0.50, 1.00
Alfacalcidol (Active Vitamin D) /TDD (µg) (n)	4	3	2	9	4
Mean	2.75	2.00	2.00	2.33	2.50
Min, Max	2.0, 4.0	1.0, 3.0	1.0, 3.0	1.0, 4.0	1.0, 4.0

9 2 subjects did not have eDiary information confirmed by prescription information

All product candidates are investigational. For investor communication only. Not for use in promotion or product commercialisation.



Pathforward

# Baseline of Spot FECa & Albumin-Adjusted sCa – PP

Lab Summary at Baseline	PTH 15 μg/day (N=14)	РТН 18 µg/day (N=15)	PTH 21 μg/day (N=15)	Total PTH Subjects (N=44)	Placebo (N=13)
Albumin-Adjusted sCa (mg/dL) (n)	14	15	15	44	13
Mean (SD)	8.6 (0.49)	9.1 (1.3)	8.7 (0.62)	8.8 (0.91)	8.9 (0.39)
Spot AM FECa (%) (n)	14	15	15	44	13
Mean (SD)	2.5 (1.4)	3.3 (1.5)	2.4(1.2)	2.8 (1.4)	2.3 (0.76)
Spot AM FECa normal (≤ 2%) at baseline	7 (50%)	4 (27%)	8 (53%)	19 (43%)	5 (39%)



Pathforward

# Treatment-Emergent Adverse Event Summary – SAS

	PTH 15 μg/day (N=14) n (%)	PTH 18 μg/day (N=15) n (%)	PTH 21 μg/day (N=15) n (%)	Total PTH (N=44) n (%)	Placebo (N=15) n (%)
TEAEs	6 (43)	3 (20)	8 (53)	17 (39)	5 (33)
Serious TEAE	0	0	0	0	0
Severity*					
Severe TEAE	0	0	0	0	0
Moderate TEAE	1 (7.1)	1 (6.7)	1 (6.7)	3 (6.8)	3 (20)
Mild TEAE	5 (36)	2 (13)	7 (47)	14 (32)	2 (13)
Related TEAE	3 (21)	1 (6.7)	5 (33)	9 (20)	1 (6.7)
Serious Related TEAE	0	0	0	0	0
TEAE Related to Hyper- or Hypocalcaemia Leading to ER/Urgent Care Visit and/or Hospitalization	0	0	0	0	0
TEAE Leading to Discontinuation of Study Drug	0	0	0	0	0
TEAE Leading to Discontinuation of Trial	0	0	0	0	0
TEAE Leading to Death	0	0	0	0	0



Pathforward

11 \* Subjects are counted only in the highest severity category

# Treatment-Emergent Adverse Events of Interest - SAS

Preferred Term	PTH 15 μg/day (N=14) n (%)	PTH 18 μg/day (N=15) n (%)	PTH 21 μg/day (N=15) n (%)	Total PTH (N=44) n (%)	Placebo (N=15) n (%)
TEAEs	6 (43)	3 (20)	8 (53)	17 (39)	5 (33)
Headache	3 (21)	1 (6.7)	2 (13)	6 (14)	0
Nausea	2 (14)	1 (6.7)	1 (6.7)	4 (9.1)	1 (6.7)
Fatigue	0	1 (6.7)	1 (6.7)	2 (4.5)	0
Injection site haemorrhage	1 (7.1)	0	1 (6.7)	2 (4.5)	0
Injection site pain	1 (7.1)	0	1 (6.7)	2 (4.5)	0
Thirst	0	1 (6.7)	1 (6.7)	2 (4.5)	0
Urinary tract infection	1 (7.1)	0	1 (6.7)	2 (4.5)	0
Hypertension	1 (7.1)	1 (6.7)	0	2 (4.5)	0
Hypercalcaemia	0	0	2 (13)	2 (4.5)	0
Hypocalcaemia	0	0	0	0	1 (6.7)



Pathforward

12 Includes ≥ 2 subjects in the PTH group or hyper- or hypocalcaemia

# PaTH Forward 4-Week Fixed Dose Safety Summary

- All doses of TransCon PTH were well-tolerated
- No drop-outs during 4-week blinded period
- No serious or severe TEAEs were reported
- No TEAEs leading to discontinuation of study drug
- Overall incidence of TEAEs comparable between TransCon PTH and placebo
- TEAEs in TransCon arms reflect known PTH pharmacology
- Injections were well-tolerated using pen injector planned for commercial presentation

Titration algorithm to eliminate standard of care demonstrated no hypocalcaemic AEs



Pathfo

### Elimination of Standard of Care – PP

Number of Subjects Meeting Each Component	PTH 15 μg/day (N=14)	ΡΤΗ 18 μg/day (N=15)	ΡΤΗ 21 μg/day (N=15)	Total PTH Subjects (N=44)	Placebo (N=13)
Not taking active vitamin D supplements	14 (100%)	14 (93%)	15 (100%)	43 (98%)	4 (31%)
Taking ≤1000 mg/day of calcium supplements	13 (93%)	13 (87%)	15 (100%)	41 (93%)	6 (46%)
Taking ≤500 mg/day of calcium supplements	12 (86%)	9 (60%)	15 (100%)	36 (82%)	2 (15%)
Taking 0 mg/day of calcium supplements	7 (50%)	7 (47%)	8 (53%)	22 (50%)	0
Not taking active vitamin D and 0 mg/day of calcium supplements	7 (50%)	7 (47%)	8 (53%)	22 (50%)	0
Not taking active vitamin D and ≤500 mg/day of calcium supplements	12 (86%)	9 (60%)	15 (100%)	36 (82%)	2 (15%)

100% of subjects in the 21 µg/day arm and 82% of all subjects across all TransCon PTH dosage arms were able to eliminate standard of care\*

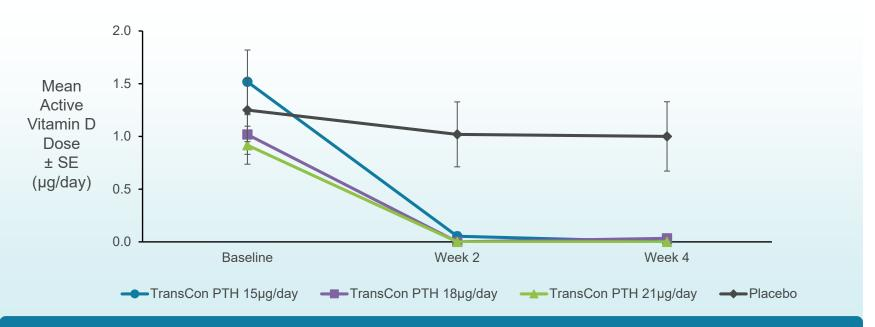
14 \* Not taking active vitamin D and ≤500 mg/day of calcium supplements

All product candidates are investigational. For investor communication only. Not for use in promotion or product commercialisation.



Pathfor

#### Mean Active Vitamin D Dose by Visit – PP



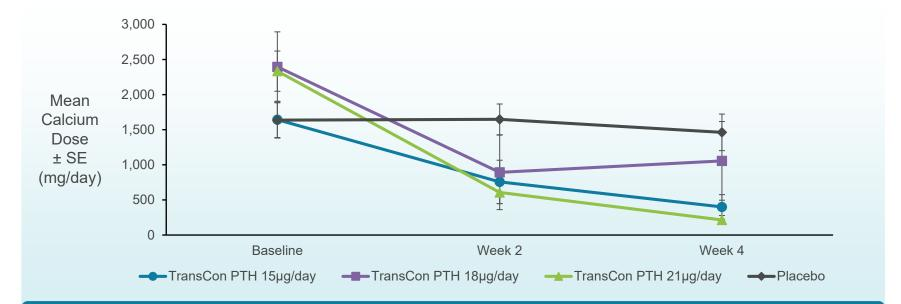
TransCon PTH enabled discontinuation of active vitamin D at week 2

All product candidates are investigational. For investor communication ascendis only. Not for use in promotion or product commercialisation.

Pathforu

Jord

### Mean Calcium Supplement Dose by Visit – PP



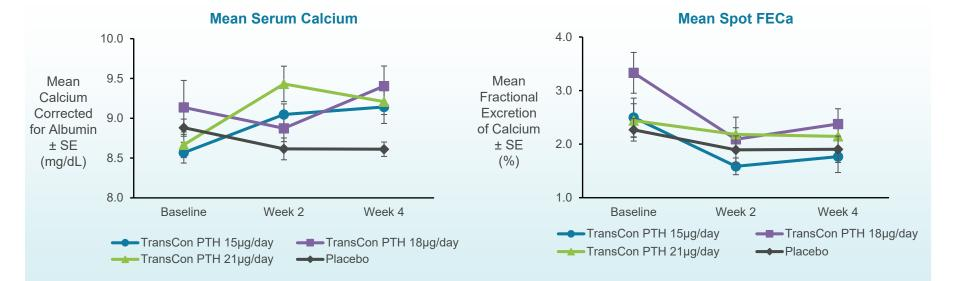
TransCon PTH enabled continuous calcium supplement reduction over 4-week study period



Pathforu

Inrd

# Mean Serum Calcium and Spot FECa by Visit – PP



TransCon PTH subjects exhibited reduced FECa, despite increased serum calcium For placebo subjects, FECa followed serum calcium levels

All product candidates are investigational. For investor communication only. Not for use in promotion or product commercialisation.

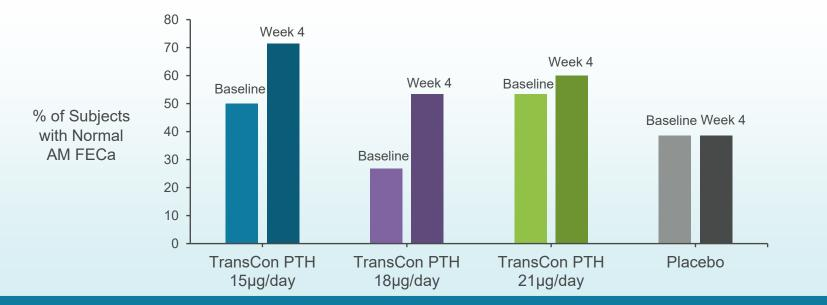


Pathforu

# TransCon PTH Increased Number of FECa Responders – PP

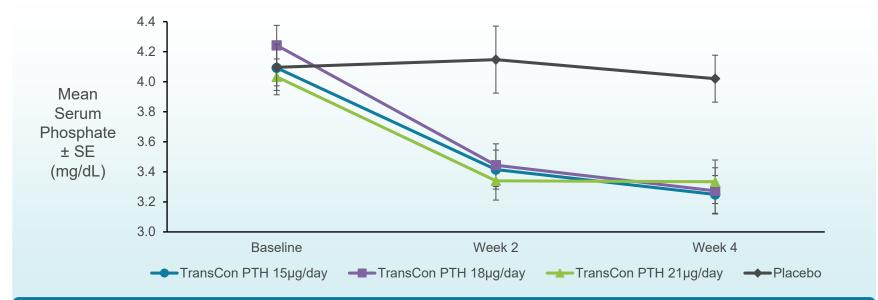
Pathforward

ascendis



# By week 4 of treatment, TransCon PTH had normalized an additional 8 subjects compared to none on placebo

#### Mean Serum Phosphate by Visit – PP



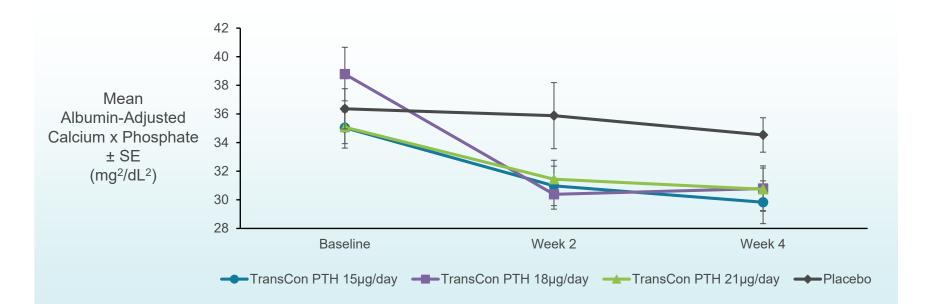
TransCon PTH subjects demonstrated consistent, sustained reductions in serum phosphate



Pathforu

Jord

### Mean Calcium-Phosphate Product by Visit – PP



TransCon PTH demonstrated consistent, sustained reductions in calcium-phosphate product



Pathforu

Inrd

# Primary Composite Endpoint at Week 4 – PP

Pathforward

ascendis

	РТН 15 µg/day (N=14)	РТН 18 µg/day (N=15)	PTH 21 μg/day (N=15)	Total PTH Subjects (N=44)	Placebo (N=13)
Number of Subjects Meeting Primary Composite Endpoint at Week 4 with Fixed Dosing	7	6	9	22	2
Proportion (95% CI)	50 (23, 77)	40 (16, 68)	60 (32, 84)	50 (35, 65)	15 (1.9, 45)
P-value	0.10	0.22	0.02	0.03	
Number of Subjects Meeting Each Component:					
Serum calcium within the normal range, n (%)	12 (86%)	12 (80%)	14 (93%)	38 (86%)	12 (92%)
Below lower limit of normal (<8.3 mg/dL)	2	1	0	3	1
Above upper limit of normal (>10.6 mg/dL)	0	2	1	3	0
Spot AM FECa within normal range (≤2%) or a reduction by at least 50% from baseline, n (%)	10 (71%)	8 (53%)	9 (60%)	27 (61%)	5 (38%)
Not taking active vitamin D supplements, n (%)	14 (100%)	14 (93%)	15 (100%)	43 (98%)	4 (31%)
Taking ≤1000 mg/day of calcium supplements, n (%)	13 (93%)	13 (87%)	15 (100%)	41 (93%)	6 (46%)

The 21 µg/day arm and the combined TransCon PTH dosage arms showed a statistically significant response compared to placebo at week 4

# Key Secondary Composite Endpoint at Week 4 – PP

ascendis

	РТН 15 µg/day (N=14)	РТН 18 µg/day (N=15)	PTH 21 μg/day (N=15)	Total PTH Subjects (N=44)	Placebo (N=13)
Number of Subjects Meeting Key Secondary Composite Endpoint at Week 4 with Fixed Dosing	7	4	9	20	2
Proportion (95% CI)	50 (23, 77)	27 (7.8, 55)	60 (32, 84)	45 (30, 61)	15 (1.9, 45)
P-value	0.10	0.65	0.02	0.06	
Number of Subjects Meeting Each Component:					
Serum calcium within the normal range, n (%)	12 (86%)	12 (80%)	14 (93%)	38 (86%)	12 (92%)
Below lower limit of normal (<8.3 mg/dL)	2	1	0	3	1
Above upper limit of normal (>10.6 mg/dL)	0	2	1	3	0
Spot AM FECa within normal range (≤2%) or a reduction by at least 50% from baseline, n (%)	10 (71%)	8 (53%)	9 (60%)	27 (61%)	5 (38%)
Not taking active vitamin D supplements	14 (100%)	14 (93%)	15 (100%)	43 (98%)	4 (31%)
Taking ≤500 mg/day of calcium supplements	12 (86%)	9 (60%)	15 (100%)	36 (82%)	2 (15%)

The 21 µg/day arm showed a statistically significant response compared to placebo at week 4

# Key Takeaways from the PaTH Forward Trial – Primary Endpoint

- PaTH Forward Trial met the primary endpoint
- Overall statistical significance achieved notwithstanding:
  - Short study duration of 4 weeks
  - Fixed dose not individualized for each subject's optimal dose
  - Subjects continued to titrate off calcium supplements
  - Small study population



Pathforu

### **Open-label Extension Trial**

- Subjects from fixed-dose PaTH Forward Trial rolled over to the open-label extension which enabled individually optimized TransCon PTH dosing to evaluate long-term safety and efficacy
- 58 out of 59 randomized subjects currently receiving TransCon PTH in the open-label extension
  - Both placebo responders continue in the open-label extension
  - One subject (randomized to placebo) withdrew for reasons unrelated to safety or efficacy of the study drug
- Long-term data from open-label extension evaluates a composite endpoint. Evaluating proportion of subjects with:
  - Normal serum calcium; and
  - Off active vitamin D; and
  - Taking ≤500 mg/day calcium; and
  - Normal 24-hour urine calcium excretion (or at least 50% decrease from baseline)



### **Planned Next Steps**

- Engage with global regulatory authorities on next steps for development of TransCon PTH
- Report PaTH Forward open-label extension six-month data in Q3 2020
- Submit proposed PRO instrument for FDA review in Q3 2020
- Submit regulatory filings to initiate a global phase 3 trial in North America, Europe and Asia in Q4 2020:
  - Ethnobridging study showed comparable PK profile between Japanese and non-Japanese populations, enabling inclusion of Japan in global phase 3 program

POINT

# PaTH Forward Top-Line Data from 4-Week Fixed Dose Period

- PaTH Forward top-line data support TransCon PTH as a potential replacement therapy for adult HP
  - TransCon PTH eliminated standard of care (i.e. off active vitamin D and ≤ 500 mg per day of calcium supplements) in 100% of subjects in the 21 µg/day arm and in 82% of subjects across all dosage arms
  - Both the 21 µg/day arm and the combined TransCon PTH dosage arms showed a statistically significant response for the primary endpoint compared to placebo at 4 weeks
  - TransCon PTH increased mean serum calcium
  - TransCon PTH reduced mean urinary calcium excretion
  - TransCon PTH reduced mean serum phosphate and calcium-phosphate product
- All doses of TransCon PTH were well-tolerated
  - No serious or severe adverse events at any point
  - No treatment-emergent adverse events (TEAEs) led to discontinuation of study drug
  - Overall incidence of TEAEs comparable between TransCon PTH and placebo
- No drop-outs in blinded period



Pathfor